

# GREENLEIGH, AVALON BAY AND CROSS KEYS ARE THE "HOT" RESIDENTIAL DEVELOPMENTS IN THE REGION IN 2024

Rank	Development Name	Туре	<b>Unit Count</b>	RPD	Jurisdiction
1	Greenleigh	MF/SFA/SFD	456	Chase/Bowleys Quarters	Baltimore County
2	Avalon Bay	MF	418	Canton	Baltimore City
3	Cross Keys	MF	331	Mount Washington	Baltimore City
4	Aberdeen Fields/Fieldside	MF	204	Aberdeen/Havre De Grace	Harford County
5	Watershed	SFA	183	Maryland City	Anne Arundel County
6	Brightview Hunt Valley Towne Centre	MF	178	Cockeysville/Timonium	Baltimore County
7	Aberdeen Overlook	SFD/SFA	158	Aberdeen/Havre De Grace	Harford County
8	Perkins Homes (Phase 4)	MF	156	East Baltimore	Baltimore City
9	Blue Oaks	MF	150	Odenton	Anne Arundel County
9	Four Seasons Kent Island	SFD/MF	150	Kent Island	Queen Anne's County

RPD\* Regional Planning District, Type of Unit\*\* Mixed-Use (Mixed), Multi-Family (MF), Single-Family Attached (SFA), Single-Family Detached (SFD) Source: Baltimore Metropolitan Council Building Permit Data System

In 2024, a total of 6,448 new residential units were permitted in the Baltimore Region. Exhibit 1 provides a breakdown by unit type of all permitted units in the region. Mixed-use is defined as multi-family with a non-residential portion in the development.

The Top-10 most active residential developments in the region, in terms of the number of units permitted, accounted for 37.0 percent (2,384 units) of all new units permitted in the region. Exhibit 2 provides a breakdown by unit type of these permitted units. Five of the region's seven jurisdictions are captured on the Top-10 residential "hot" development list: Baltimore County, Baltimore City, Harford County, Anne Arundel County and Queen Anne's County. Seventy-eight point six percent (78.6 percent) of the 2,384 residential units permitted in the region's Top-10 "hot" developments are exclusively multi-family structures.

The following pages list and map the Top-5 most active residential developments in each jurisdiction, in term of units permitted.

#### **PERMITTED UNITS BY HOUSING TYPE IN 2024**

Exhibit 1: Baltimore Region

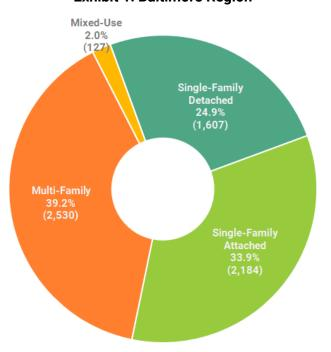
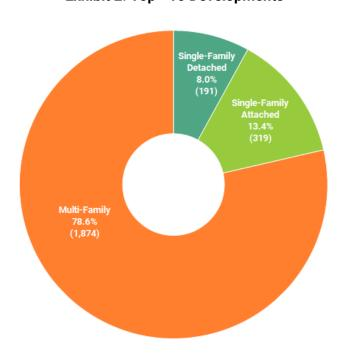


Exhibit 2: Top -10 Developments





# "HOT" RESIDENTIAL DEVELOPMENTS, BY JURISDICTION, 2024

## **Anne Arundel County**



RPD	Development Name	Unit Count	Туре	Breakdown
Maryland City	Watershed	183	SFA	
Odenton	Blue Oaks	150	MF	
Fort Meade	Parkside (Phase 6)	118	SFA	
Marley Neck	Tanyard Shores	105	SFA/SFD	86/19
Crofton	Two Rivers	95	SFD	

### **Baltimore City**



RPD	Development Name	<b>Unit Count</b>	Туре	Breakdown
Canton	Avalon Bay	418	MF	
Mount Washington	Cross Keys	331	MF	
E Baltimore	Perkins Homes (Phase 4)	156	MF	
S Baltimore	Baltimore Peninsula	128	SFA/MF	84/44
E Baltimore	1100 Greenmount Ave	109	Mixed	

## **Baltimore County**



RPD	Development Name	<b>Unit Count</b>	Туре	Breakdown
Chase/Bowleys Quarters	Greenleigh	456	MF/SFA/SFD	381/58/17
Cockeysville/Timonium	Brightview Hunt Valley Towne Centre	178	MF	
Security	Patapsco Fields	146	SFA	
Dundalk/Turners Station	Merritt Station II	84	MF	
GreenspringValley/Pikesville	Fairways	79	SFA	

#### **Carroll County**



ourron oounty				
RPD	Development Name	Unit Count	Туре	Breakdown
Eldersberg	Nells Acres	34	SFA	
Manchester	Westwood Park Condos	12	MF	
Westminster	Windy Hills Farms	11	SFD	
Eldersberg	Doroly Gardens	7	SFA	
Mount Airy	Sun Valley	6	SFD	

## **Harford County**



RPD Development Name		Unit Count	Туре	Breakdown
Aberdeen/Havre De Grace	AberdeenFields/Fieldside	204	MF	
Aberdeen/Havre De Grace	Aberdeen Overlook	158	SFD/SFA	80/78
Aberdeen/Havre De Grace	Greenway Farm	91	SFA	
Aberdeen/Havre De Grace	Gilbert Meadows	87	SFD/SFA	52/35
Edgewood/Joppa	Ridgely Reserve	82	SFD/SFA	42/40

#### **Howard County**



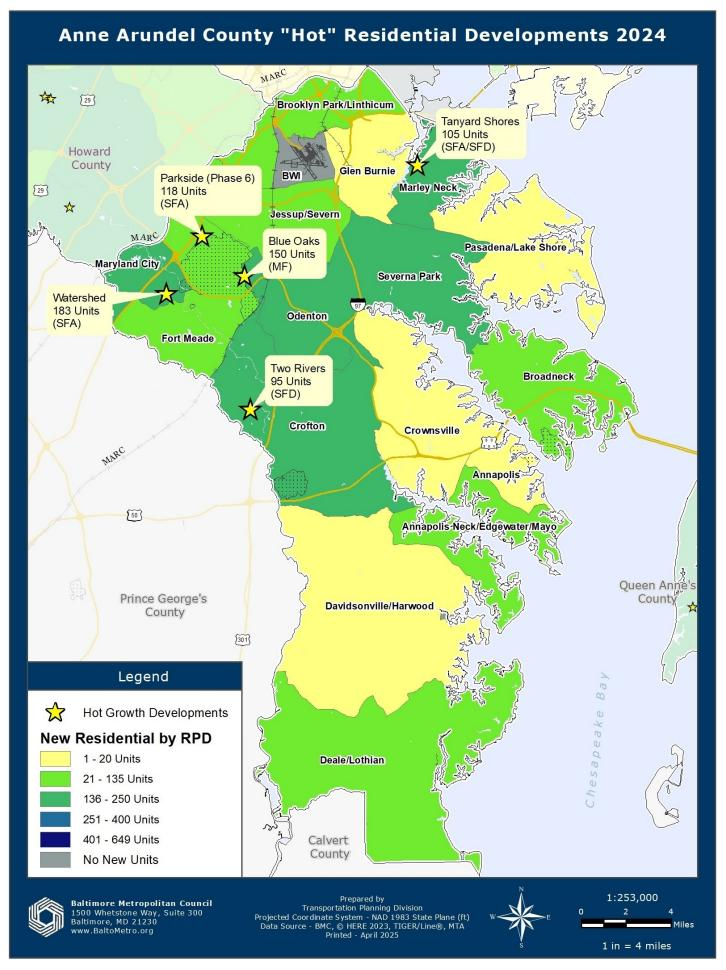
a oounty				
RPD	Development Name	Unit Count	Туре	Breakdown
Columbia	Waverly Winds	123	MF	
Laurel	Wellington Farms	111	SFD/SFA	62/49
Columbia	Harpers Choice	82	MF	
West Friendship	Turf Valley	80	MF	
West Friendship	Villages at Town Square	72	SFA	

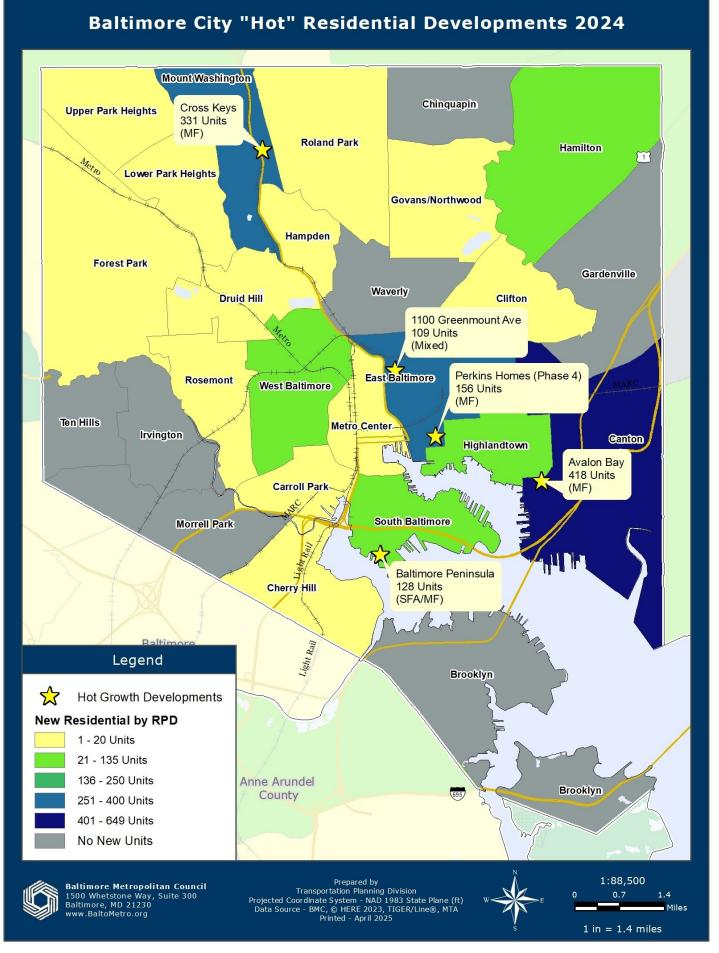
### **Queen Anne's County**

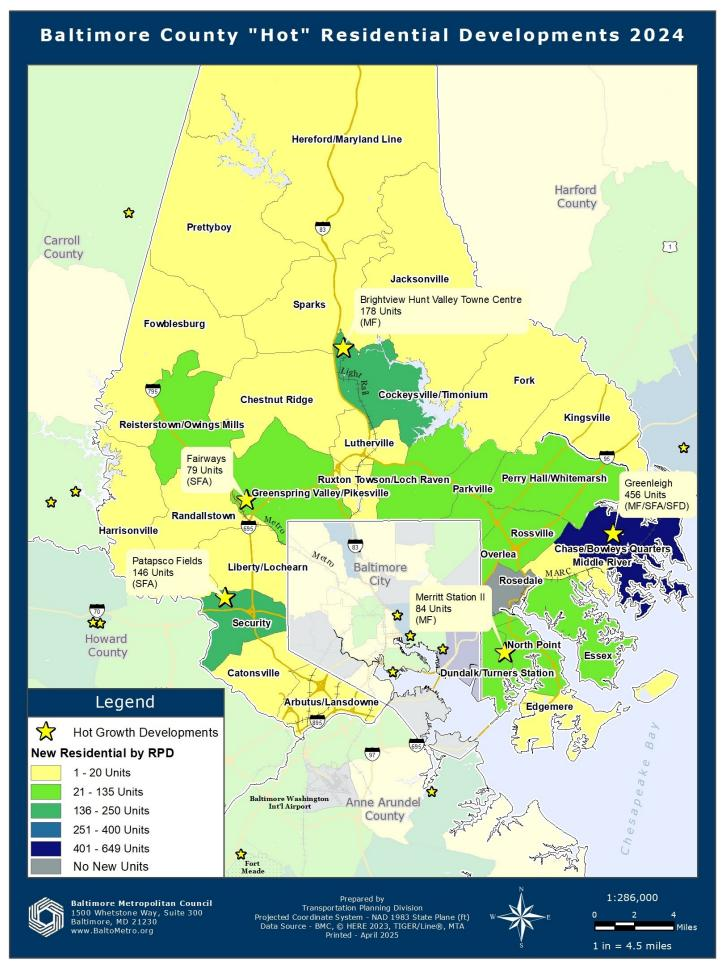


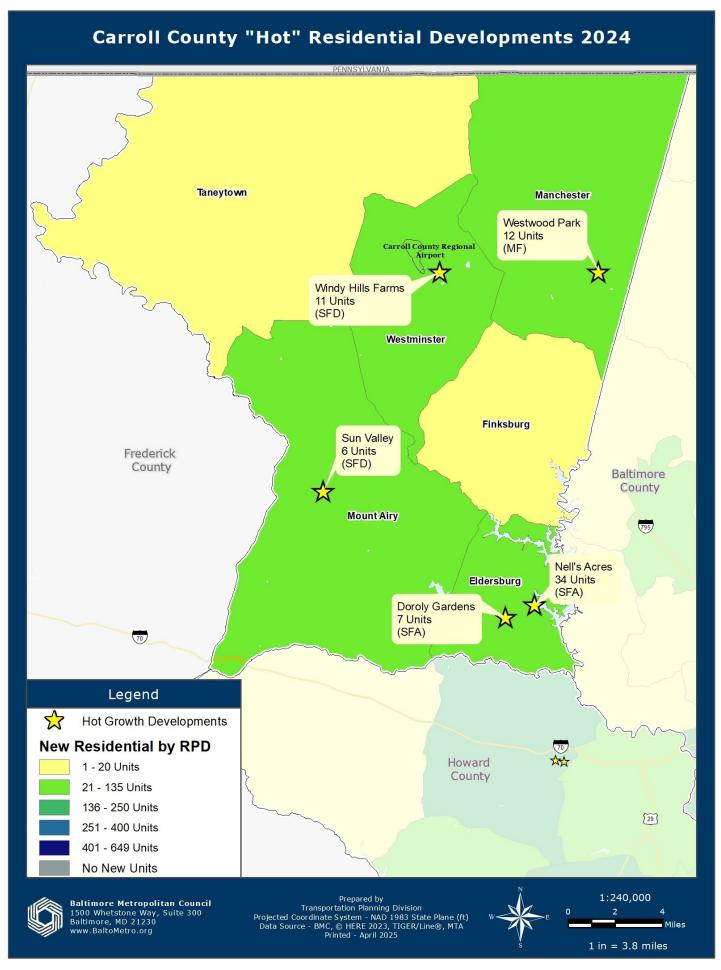
RPD	Development Name	<b>Unit Count</b>	Туре	Breakdown
Kent Island	Four Seasons Kent Island	150	SFD/MF	94/56
Grasonville/Queenstown	Perry's Retreat	51	SFD	
Kent Island	Romancoke/Kent Island Estates	26	SFD	
Kent Island	Ellendale	5	SFA	
Centreville	Blakefield Dr	5	SFD	

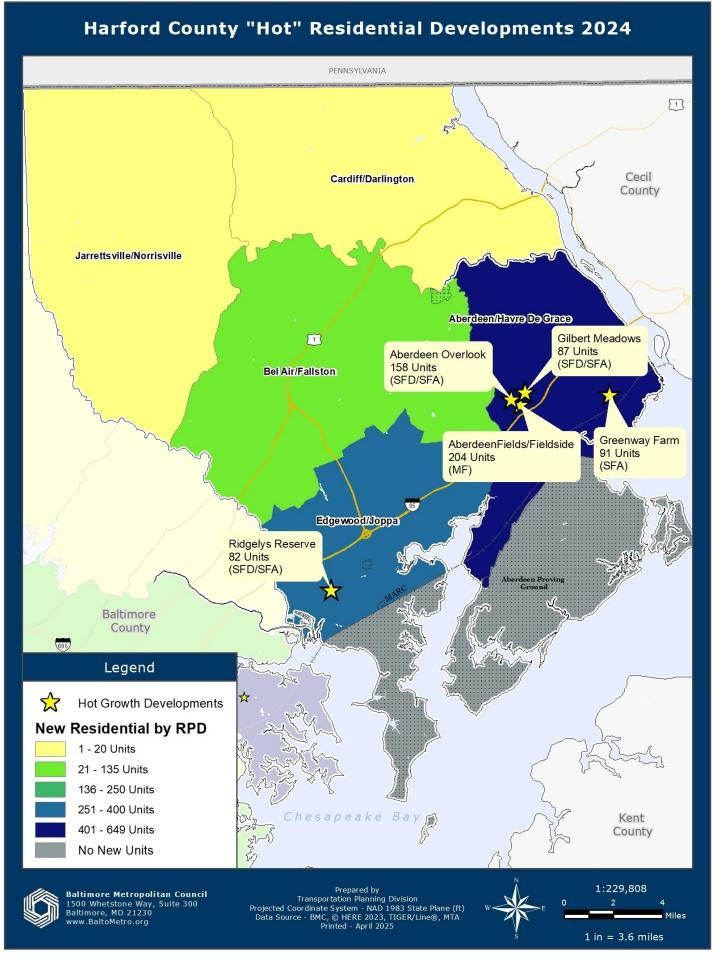
RPD\* Regional Planning District, Type of Unit\*\* Mixed-Use (Mixed), Multi-Family (MF), Single-Family Attached (SFA), Single-Family Detached (SFD) Source: Baltimore Metropolitan Council Building Permit Data System

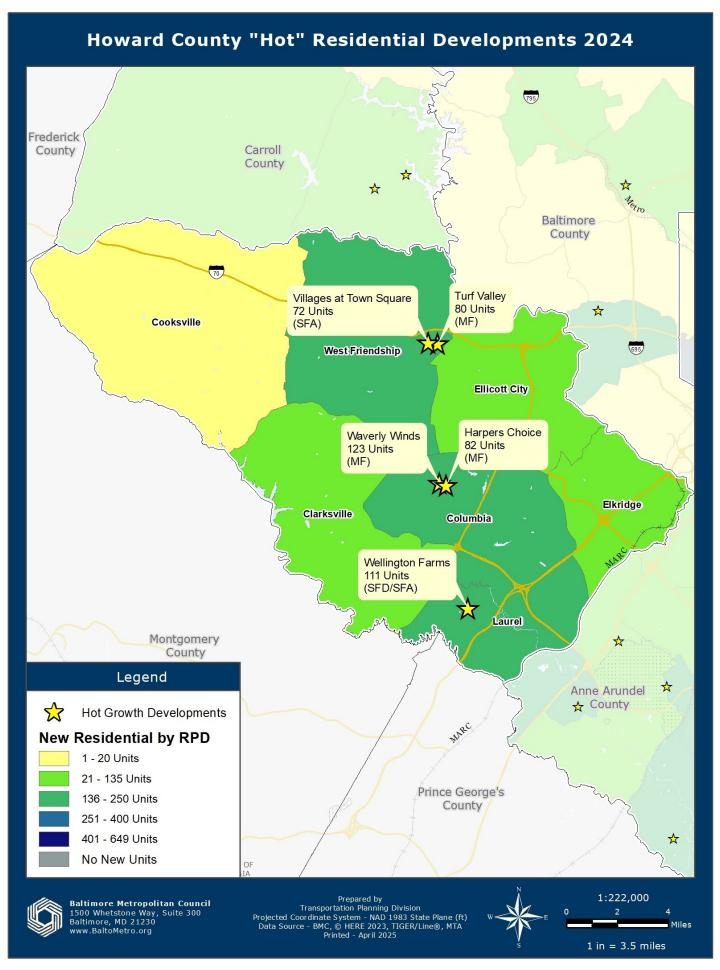


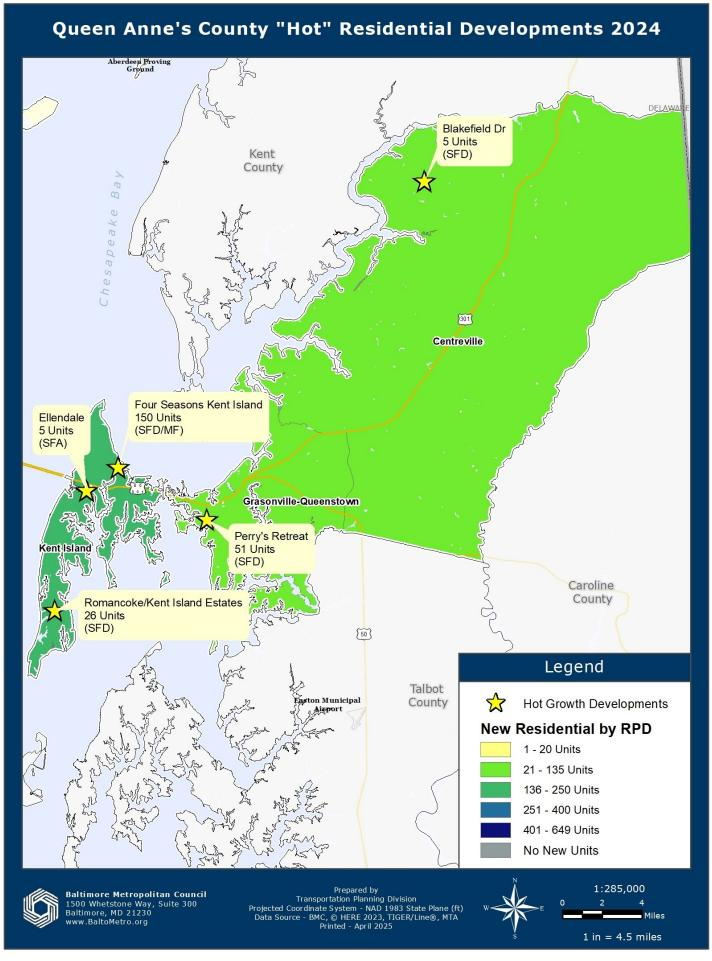












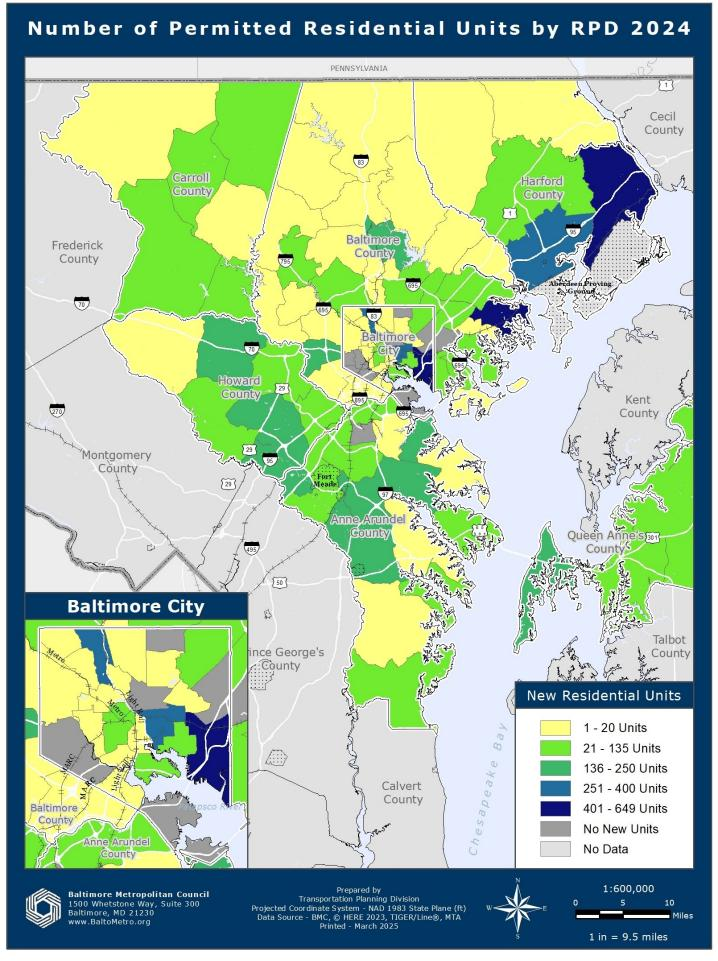
# ABERDEEN/HAVRE DE GRACE AND CHASE/BOWLEYS QUARTERS ARE THE "HOT REGIONAL PLANNING DISTRICTS" FOR RESIDENTIAL DEVELOPMENT IN THE REGION IN 2024

The Aberdeen/Havre De Grace Regional Planning District in Harford County was the recipient of the most residential units permitted in the Baltimore region during 2024 with 649 units. The distribution of units permitted in Aberdeen/Havre De Grace: 419 Single-Family units (64.6% of the RPD unit total) and 230 Multi-Family units (35.4% of the RPD unit total).

The Chase/Bowleys Quarters Regional Planning District in Baltimore County ranked second in total units permitted with 517. The distribution of units permitted in Chase/Bowleys Quarters: 136 Single-Family units (26.3% of the RPD unit total) and 381 Multi-Family units (73.7% of the RPD unit total). See the map on page 11 for the RPD locations.

## New Residential Units Permitted in 2024 - RPDs Ranked By Total Units Permitted

Rank	Location	Single- Family	Multi- Family	Total Units	Rank	Location	Single- Family	Multi- Family	Total Units
1	Aberdeen/Havre De Grace	419	230	649	44	Jessup/Severn	22	-	22
2	Chase/Bowleys Quarters	136	381	517	45	Westminster	22	101	22
3	Canton	1	418	419	46	Towson/Loch Raven	21	-	21
4	Mount Washington	27	331	331	47	Clarksville	21	123	21
5	Edgewood/Joppa	294	-	294	48	Annapolis	20	-	20
6	East Baltimore	2	265	267	49	Taneytown	20	165	20
7	Laurel	247	-	247	50	Pasadena/Lake Shore	19	-	19
8	Cockeysville/Timonium	66	178	244	51	Finksburg	18	123	18
9	West Friendship	148	80	228	52	Edgemere	17	-	17
10	Columbia	14	205	219	53	Jacksonville	16	100	16
11	Kent Island	137	56	193	54	Jarrettsville/Norrisville	16	-	16
12	Crofton	107	78	185	55	Cardiff/Darlington	16	10.0	16
13	Maryland City	183	-	183	56	Cooksville	14	-	14
14	Odenton	3	150	153	57	Davidsonville/Harwood	13	1921	13
15	Security	150	-	150	58	Crownsville	12	-	12
16	Marley Neck	148	123	148	59	Hereford/Maryland Line	10	123	10
17	Severna Park	147	-	147	60	Clifton	9	-	9
18	Ellicott City	132	101	132	61	Glen Burnie	9	101	9
19	South Baltimore	84	44	128	62	Catonsville	7	-	7
20	Fort Meade	118	1927	118	63	Fork	6	10.0	6
21	Annapolis Neck/Edgewater/Mayo	53	58	111	64	Arbutus/Lansdowne	6	-	6
22	Greenspring Valley/Pikesville	102	121	102	65	Metro Center	5	121	5
23	Dundalk/Turners Station	8	84	92	66	Prettyboy	5	-	5
24	Perry Hall/White Marsh	86	123	86	67	Fowblesburg	5	123	5
25	Brooklyn Park/Linthicum	84	-	84	68	Forest Park	4	-	4
26	Bel Air/Fallston	58	101	58	69	Chestnut Ridge	4	101	4
27	Broadneck	14	41	55	70	Middle River	4	-	4
28	Grasonville-Queenstown	55	12.1	55	71	Roland Park	3	12.1	3
29	Eldersburg	47	-	47	72	Sparks	3	-	3
30	Highlandtown	24	46	46	73	Lutherville	3	121	3
31	Reisterstown/Owings Mills	41	-	41	74	Kingsville	3	-	3
32	Rossville	40		40	75	Liberty/Lochearn	3		3
33	Essex	36	-	36	76	Upper Park Heights	2	-	2
34	North Point	35	123	35	77	Harrisonville	2	123	2
35	Elkridge	31	-	31	78	Govans/Northwood	1	-	1
36	West Baltimore	30	121	30	79	Lower Park Heights	1	12.1	1
37	Manchester	17	12	29	80	Druid Hill	1	-	1
38	Overlea	27	- 12	27	81	Hampden	1	101	1
39	Centreville	27	-	27	82	Rosemont	1	-	1
40	Deale/Lothian	26	- 0	26	83	Carroll Park	1	- 0	1
41	Parkville	24	-	24	84	Cherry Hill	1	-	1
42	Mount Airy	23	103	23	85	Randallstown	1	103	1
43	Hamilton	22	-	22	86	Ruxton	1	-	1



# 2024 RESIDENTIAL BUILDING ACTIVITY HOT DEVELOPMENT REPORT

# Produced by: Baltimore Metropolitan Council

Crystal McDermott 410.732.0500 ext. 1024 cmcdermott@baltometro.org





The preparation of this document has been financed through funds provided by the U.S. Department of Transportation, (the Federal Highway Administration, and the Federal Transit Administration) with matching shares provided by the Maryland Department of Transportation and the Baltimore Metropolitan Council.

The Baltimore Regional Transportation Board operates its programs and services without regard to race, color, or national origin in accordance with Title VI of the Civil Rights Act of 1964, and other applicable laws.