Baltimore Regional Transportation Board

Summary of the Microtransit Solutions Effort

Technical Committee Meeting


January 7, 2025

Prepared by:











Foursquare ITP & Kimley Horn Team



Aileen M. Daney Project Manager



Elias Frantz



Alanna McKeeman, AICP



Steven Schrayer



Thomas Petluck



Lucas Muller



Tyler Beduhn



Poonam Patel

Today's Agenda

- Project Purpose
- Key Interim Project Deliverables
- The Baltimore Region Microtransit Guidebook
- Q&A



January 2, 2025

Project Information

Project was approved as a part of the FY 2024 UPWP



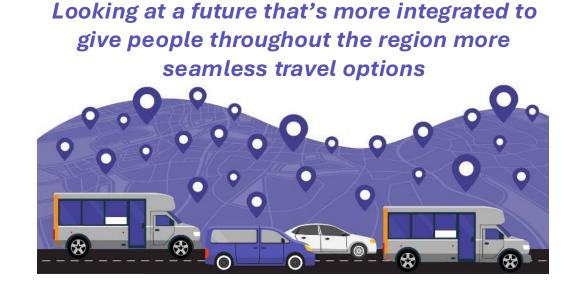
- Steering Committee was comprised of:
 - Anne Arundel County
 - Baltimore City
 - Baltimore County
 - Carroll County
 - City of Annapolis
 - Harford County
 - Howard County
 - MDOT MTA
 - Queen Anne's County



January 2, 2025

Project Purpose

To develop **best practices for implementing, operating, promoting, and funding microtransit in the Baltimore region**, including coordination between jurisdictions and agencies.

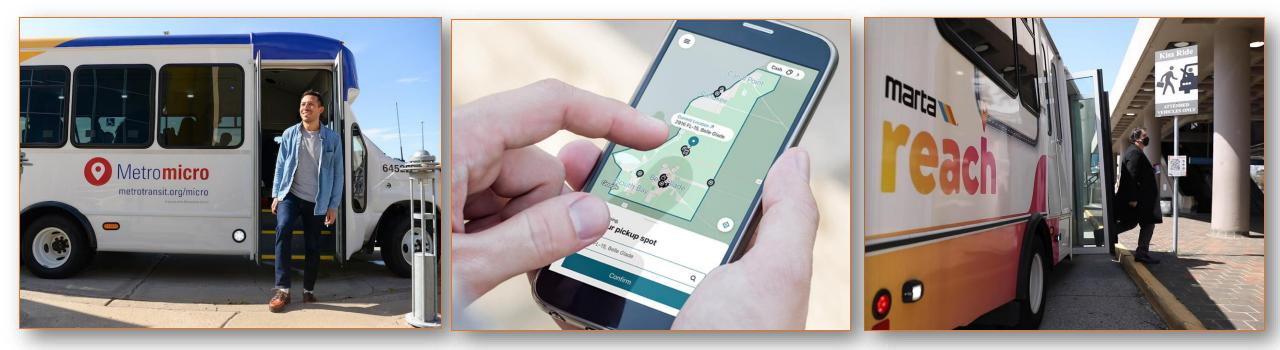




January 2, 2025

Quick Primer: What is Microtransit?

A privately or publicly operated technology-enabled transit service that typically uses multi-passenger shuttles or vans to provide on-demand service.





January 2, 2025

Simplified Project Schedule

April Project team held project Initiation Meeting with BMC staff and Kickoff Meeting with Steering Committee August June Steering Committee Meeting #2: Steering Committee Meeting #1: Feedback on Enhancement Feedback on Microtransit Context report and peer regions Opportunities report and case to interview. study interviews.



November

Steering Committee Meeting #3: Feedback on Microtransit Guidebook outline and stylized template.



December

Steering Committee reviewed and provided feedback on draft Guidebook.

January

Project team finalizes and publishes Guidebook!

Key Interim Project Deliverables

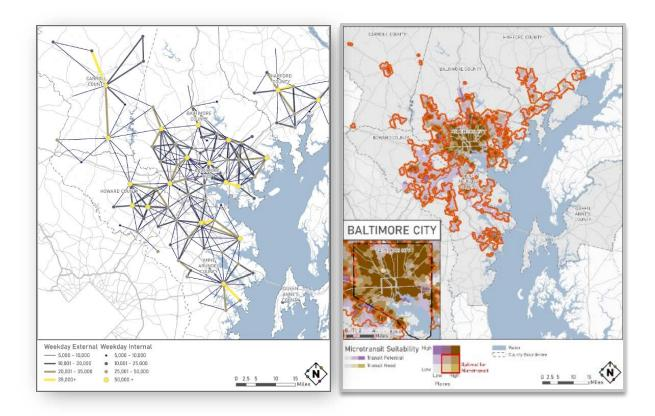
- i. Microtransit Context Report
- ii. Enhancement Opportunities Report
- iii. Case Studies Report

Microtransit Context Report

- First-of-its-kind state of the system report, answered questions like:
 - What microtransit services exist today?
 - Who needs microtransit the most?
 - Where do people need microtransit to take them?
 - Where might microtransit be a better solution than fixedroute?

Kimley **»Horn**

Foursquare



Enhancement Opportunities Report

- Identified areas in the region where microtransit is likely to be successful and the use cases for each.
- Prioritization framework works in lockstep with *Resilience* 2050 policy and technical scoring.
- Investigated other
 enhancement opportunities
 in policy, training, data
 collection and reporting,
 funding, and procurement.

Kimley»Horn

Potential Enhancements: Jurisdiction-Level Use Cases

Areas identified in pink in the earlier map were then categorized into three main use-cases based on their interaction with transit service. Categories include:

Internal Circulation: Areas that intersect with lower productivity transit service or no existing regional transit service, as well as serve local points of interest such as retail, medical, and major employment destinations, are identified in dark blue.

First / Last Mile Connection: Areas that intersected higher productivity transit service, providing important connections to transit, are identified in green.

Hybrid: Areas that may have exhibited moderate to low transit productivity, but still provide important connections to regional rail or bus service, are identified in yellow.

Additionally, areas for **potential regional** coordination were highlighted for each county. These are areas wher jurisdictional b



Data Collection & Reporting

BALTIMORE CIT

Establish regional guidance or standards for microtransit data collection and reporting.

Data that can be shared across jurisdictional boundaries can include, but is not limited to:

Trip information such as daily and monthly trips, anonymized origins and destinations, trip distance and duration, and fare media.



Customer feedback such as complaints and satisfaction levels.



Performance such as wait times and subsidy per trip.

50 **XBRTB** Foursquare

Case Studies Report

- Report covers 12 peer agencies from 5 regions with similar characteristics to the Baltimore region.
- Developed agency fact sheets with system descriptions, and microtransit insights and lessons learned to help the region carry best practices forward.

-	CASE STUDIES
Wilmington, NC – Regional Case Study	
RIDEMICRO Wave Transit	
Service Objective – Expand transit connections and mobility options. Partially replace ine infrequent fixed-route service with more responsive service.	efficient and
 Action of the product of th	CONCLUSION Conclu
	capacity to manage a new service type in-house.



January 2, 2025


ber 24, 2024 PEER MICROTRANSIT CASE STUDIES R

MICROTRANSIT SOLUTIONS

collaborating with peer agencies to fulfill trip reque

66

Microtransit Guidebook



Microtransit Guidebook for the Baltimore Region

- Through the analysis and case study research, we used our understanding of the local context, the region's challenges, and national microtransit expertise.
- The Guidebook turns that context, challenges, and expertise into a clear and concise Guidebook to aid decisionmaking processes.
 - Similar to a "how-to" guide for all things microtransit.

Kimley **Wheel**

The Guidebook will help local jurisdictions and transit operators answer questions like:

- Is microtransit the "right" service?
- How does my agency select and design a service area?
- How does microtransit integrate with other modes?
- How can residents learn how to use the service?
- How should an agency structure a clear procurement?



January 2, 2025

Guidebook Structure

- Six color-coded sections that speak to a concept from planning to implementation to enhancing service.
 - Topics were informed by Steering Committee questions and input.
- Best practices text is supplemented with:
 - Sidebar case studies which highlight best practices and lessons learned
 - Links to other relevant sections
 - Links to outside resources

Table of Contents

A. Is Microtransit the Right Service? Suitability and Use Case Guidelines	4
Where Does Microtransit Make Sense?	
What are Microtransit Use Cases?	7
How Can Microtransit Support or Complement Fixed-Route Service?	10
3. How to Plan Effective Microtransit Service?	16
Service Design and Procurement Guidelines	
What Service Delivery Model Makes Sense for my Agency?	
Zone Parameters: Size, Boundaries, and Service Span	
Microtransit Stop Locations.	
Commingling	
Public and Stakeholder Engagement	
Marketing	
RFP Best Practices	38
Equity Considerations	
C. How to Implement Effective Microtransit Service? Operating Guidelines	42
Technology Requirements	
Vehicle Type	
Electrification	
Fare Policy	50
Operator Availability.	

How to Enhance Existing Microtransit Service?	56
Monitoring and Enhancing Service Guidelines	
Performance Monitoring	
Engagement Strategies	
Partnerships	60
. How to Collaboratively Implement Microtransit? Regional Coordination Guidelines	64
Regional Workforce Coordination and Training	
Joint Procurement.	
Regional Roundtable.	
Retention and Recruitment Incentives.	
Reporting	72
What Microtransit Resources Exist? Additional Resources	74
Funding Resources	
N-CATT Microtransit Guidebook	
N-CATT Microtransit Tool	78
TCRP Report 141	

- A. Is Microtransit the Right Service?
- **B. How to Plan Effective Microtransit Service?**
- **C. How to Implement Effective Microtransit Service?**
- **D. How to Enhance Existing Microtransit Service?**
- E. How to Collaboratively Implement Microtransit?
- F. What Microtransit Resources Exist?



Example Layout

Foursquare Kimley »Horn

Introduction to question/concept at hand

> Where possible. translated technical concepts into graphics

Microtransit Guidebook for the Baltimore Region B. How to Plan Effective **Microtransit Service?** Service Design and Procurement Guidelines WHAT SERVICE DELIVERY MODEL MAKES SENSE FOR MY AGENCY? A microtransit service delivery model refers to the division of responsibility in providing microtransit service between public agencies and vendors, also called mobility technology companies. There are three predominant models: the software-as-a-service (SaaS) or directly operated model, the transportation-as-a-service (TaaS) or contracted service model, and the hybrid model. Although these models describe the predominant practices for the operation of microtransit service, there is opportunity for flexibility between models. Figure 7 below shows these models on a spectrum to indicate the variety of ways responsibilities for operating service can be divided between a public sector agency and a orivate perturn Figure 7: Operating Service Models for Microtransit Service Contracted or Variations in operations management, fleet and operator **Directly Operated** management, service area, customer service, and partnerships "Turnkey" Service Model Service Model with transportation network companies Publicly operated and Hybrid Privately operated but regulated using a private publicly regulated Model partner's technology Private partner provides technology Different third-party vendors are contracted to secure appropriate echnology, vehicles, and operators DIRECTLY OPERATED SERVICE: Under this model, transit agencies use their own vehicles and operators, and contract with a vendor to supply the technology platform. Most commonly, an agency deploys the vendor's technology on their agency-owned and operated vehicles. However, a variation on that most basic arrangement and more common to human services transportation, is private-sector technology, public agency vehicles, and non-profit agency drivers. Another variation is private-sector technology and private-sector drivers with public agency vehicles.

How to Plan Effective Microtransit Se

CONTRACTED OR "TURNKEY" SERVICE:

Under this model, agencies or localities contract with a vendor to supply the technology vehicles, and drivers to operate the microtransit service. The agency defines the microtransit service parameters and requirements and oversees both the service and vendor performance. The vendor offers an application (app)-based booking option and provides all the technical and customer support functions for the service. The vendor is responsible for managing driver and vehicle availability to meet performance targets.

SEPARATE SERVICE PROVIDERS:

Under this model, different aspects of service are contracted to a variety of third-party vendors to secure appropriate vehicles, technology, and operators. This allows agencies to have greater control over the service rather than contracting all service aspects to one vendor. Agencies can select vendors that best meet their needs in different areas. In some cases, more than one service provider can be contracted to run the service, providing greater flexibility and more options for riders.

HYBRID SERVICE:

Under a hybrid model, microtransit service can include elements of both directly operated and contracted service models. There are a multitude of configurations under a hybrid model where agencies can decide how much to delegate or take responsibility for. Agencies can also leverage partnerships with transportation network companies (TNCs) to fill gaps in service. There are two prevailing hybrid models:

- Zone-Specific Directly Operated or Contracted Model: Agencies will use the directly operated model for some zones and the contracted model for other zones. This type of hybrid model is often used to provide service in more remote areas that may be hard to access or are currently outside of an agency's existing service area.
- Partnerships with Transportation Network Companies (TNCs): Agencies develop partnerships with TNCs to fill gaps in existing microtransit service, providing more options for riders.

SEPTA

The Southeastern Pennsylvania Transportation Authority (SEPTA) in greater Philadelphia Pennsylvania plans on operating microtransit service, SEPTA On-Demand, through a software-only model, utilizing the same software for its microtransit and atransit services. SEPTA selected a provider with the tives of improving ridership and efficiency. SEPTA its microtransit and paratransit services, which allows or commingling of trips in the future. This aspect of the service is intended to give riders more flexibility while



Sidebar case study of best practice or lesson learned

Foursquare >>BRTB Kimley »Horn 17



January 2, 2025

Guidebook Content: Spotlights

42

A. Is Microtransit the Right Service? Suitability and Use Case Guidelines	4
Where Does Microtransit Make Sense?	
What are Microtransit Use Cases?	
How Can Microtransit Support or Complement Fixed-Route Se	rvice? 10
B. How to Plan Effective Microtransit Service? Service Design and Procurement Guidelines	16
What Service Delivery Model Makes Sense for my Agency?	
Zone Parameters: Size, Boundaries, and Service Span	
Microtransit Stop Locations.	

Commingling
Public and Stakeholder Engagement
Marketing
RFP Best Practices
Equity Considerations

C. How to Implement Effective Microtransit Service?

Operating Guidelines

	Technology Requirements	42
	Vehicle Type	47
	Electrification .	48
Ī	Fare Policy	50
	Operator Availability	54

D. How to Enhance Existing Microtransit Service? Monitoring and Enhancing Service Guidelines	56
Performance Monitoring	56
Engagement Strategies	58
Partnerships	60
E. How to Collaboratively Implement Microtransit? Regional Coordination Guidelines	64
Regional Workforce Coordination and Training	64
Joint Procurement	66
Regional Roundtable	
Retention and Recruitment Incentives	69
Reporting	
F. What Microtransit Resources Exist? Additional Resources	74
Funding Resources	
N-CATT Microtransit Guidebook	77
N-CATT Microtransit Tool	78
TCRP Report 141	

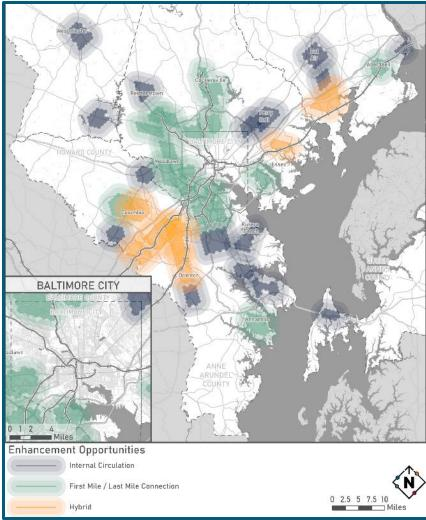


January 2, 2025

Content Spotlight: Support and Complement Fixed-Route Service

- Building upon peer agencies' lessons learned, outlines metrics agencies should evaluate when replacing fixed-route service.
- Shares where microtransit could strategically serve needs and expand the transit network footprint (e.g., a first- and last-mile solution, or short cross-boundary trips).

Kimley»Horn



January 2, 2025

Content Spotlight: Service Delivery Model

- Defines predominant types of service delivery models: directly operated, hybrid, separate providers, and contracted or turnkey.
- Provides succinct comparison of advantages and disadvantages between them to guide agencies in selecting their preferred model.

Kimley **Worn**

Table 2: Comparison of Service Models

SERVICE MODEL	ADVANTAGES	DISADVANTAGES		
Directly Operated Service Model	 Operational control and flexibility. As an agency employee, there may be more professional development opportunities available. In-house staffing and ability to train staff to agency standards. 	 In some cases, upfront and overall higher costs. Cost is impacted by procuring vehicles if they are not already readily available. Need for increased internal capacity. For some agencies, existing collective bargaining agreements (CBAs) could be a challenge. 		
Contracted Service Model	vice < Least level of staff effort for ongoing management.			
Separate Providers	 Can fit specific agency needs. Can potentially create more choices for riders. Can lead to lower costs if negotiated adequately with different providers. Can leverage specific strengths of different providers, offering high quality service. 	 Requires greater oversight capabilities for multiple contractors. Requires additional effort coordinating communication strategies and service changes across providers. Customer service functions may be subpar if outsourced and not closely monitored for quality. 		
Hybrid Model	 Can be a lower cost alternative. Can be customized to specific agency needs or circumstances. Can potentially create more choices for riders. Can create new or build upon existing partnerships with TNCs. 	 Independent contractors may not be as well trained or compensated as bus operators. If more than one TNC participates, riders must choose between providers. May not be as operationally efficient if multiple providers participate. 		



Content Spotlight: Electrification

- Prompts agencies to consider the following when planning to launch or move to an electric fleet:
 - Weather conditions
 - Existing charging infrastructure
 - Fleet size and composition
 - Zone design and avg. trip distance
- Acknowledges that microtransit electrification is an emerging practice while building upon initiatives like the Climate Mayors EV Purchasing Collaborative to accelerate electrification.

WEATHER

Locations that experience severe weather like strong thunderstorms and flooding require additional planning to ensure the transit service is weather resilient because electrified infrastructure can be susceptible to damage and decreased efficiency.

Another consideration for weather is battery charge. A colder climate can reduce the battery's charge which would result in more frequent charges. Given Baltimore's relatively temperate climate, this would only be a concern for a few months of the year.



The charging times of electric vehicles and limited battery range may lead to the need for additional vehicles, depending on the vehicle and service design. The size of the microtransit fleet and the type of vehicles used can determine the amount of electric vehicle charging infrastructure to install. Fueling infrastructure that requires large upfront capital investment is not cost-effective for small fleets, while alternative fuels that require a set amount of infrastructure per vehicle can be more cost-effective for smaller fleets. With some alternative fuel sources, like battery electric, infrastructure is implemented on a per-vehicle basis. So, agencies should be aware of how costs scale with fleet size when planning electric microtransit services.



FLEET COMPOSITION

Microtransit programs typically utilize light-duty vehicles. Therefore, an agency considering fleet electrification may find it easier to experiment with a smaller electric microtransit fleet rather than planning for the electrification of its entire transit fleet. Agencies may find the number of electric vehicle models available for microtransit to be limited, although this will likely change as the technology and market mature. Agencies should evaluate current vehicle options and whether the required supporting infrastructure can support other vehicle types in their fleet.



The space and utility capacity of a transit agency's facilities can impact the implementation of electric vehicle charging infrastructure. For example, the agency may need additional space to accommodate the utility requirements and the infrastructure itself. It is beneficial for agencies to assess the space, utility, and installation requirements for electric charging infrastructure during the planning stage to evaluate the feasibility of integrating electric charging infrastructure.

Agencies should speak with utility companies in the area to understand their plans for installing charging infrastructure in the area, planning for the additional load on their electrical grid, and how agencies can best make use of public charging infrastructure.



January 2, 2025

Content Spotlight: Performance Monitoring

- Recognizes that microtransit performance cannot be measured the same way as fixed-route transit modes.
- Trackable metrics depend on data available and can be negotiated as part of a contracting agreement.
- Benchmarks or standards for each metric help identify what is (or isn't) working well.

Kimley»Horn



Microtransit typically has several core metrics, including some from the NTD. Below is a list of the performance metrics that can be used to analyze the success of a microtransit program:

۲	Cancellation and no-show rate	۲	Origin/destination and common trip purposes		Non-revenue miles/hours Ridership (unlinked
۲	Complaints per X trips	۲	Passenger demographics	Č	passenger trips)
۲	Complaint types	۲	Passenger miles traveled	۲	Trip distance
۲	Cost per passenger trip	۲	Percentage of shared rides	۲	Trip duration
۲	Customer satisfaction	۲	Revenue miles/hours	۲	Wait time

January 2, 2025

Content Spotlight: Retention and Recruitment

- Calls for agencies to understand the current state of their hiring practices.
 - Is the application process accessible? Smartphone friendly?
- Lists potential partner entities in the region who may be able to help connect job seekers with an agency's opportunities.

Kimley»Horn

Table 9: Useful Performance Indicators ²⁰						
INDICATOR QUESTION	USE					
How many outreach events do we attend per month by type, such as career fairs or pop-up recruitment at community events?	Tracking the number and type of recruitment activities					
On average, how many applicants do we get per outreach event by type?	and their outputs enables an agency to understand the effectiveness of each activity. For example, if career fairs					
How many hiring actions do we have each month?	at technical schools tend to yield fewer applications than at neighborhood events, recruiters can either reprioritize their resources or re-examine their approach to technical					
On average, how many hiring actions do we get per outreach event by type?	school recruitment.					
How many prospective employees begin an application but do not finish or submit it?	Understanding whether application completion is a factor in recruitment can indicate that the application itself may need revision or additional resources to help applicants complete them.					

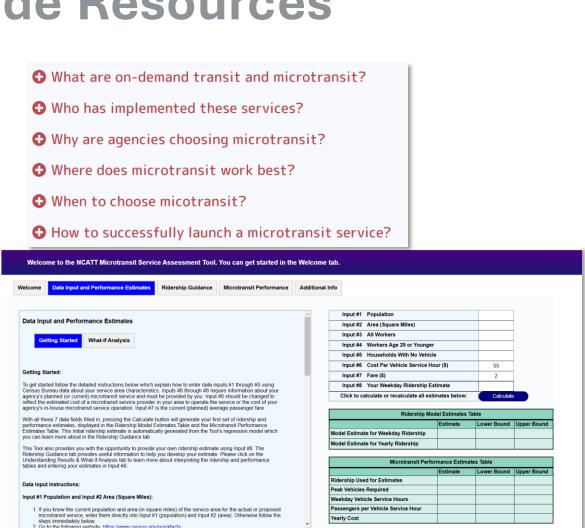
Table 10: Partner Entities in the Baltimore Region

ENTITY	NETWORK	JURISDICTION(S)
Maryland Workforce Expressway	Workforce Development	Statewide
Train Up	Workforce Development	Baltimore City
Howard County Office of Workforce Development	Workforce Development	Howard County
Lincoln Tech in Columbia, MD	Technical College and University	Howard County
Susquehanna Workforce Network	Workforce Development	Cecil County, Harford County
Anne Arundel Works	Workforce Development	Anne Arundel County
Anne Arundel Community College	College and University	Anne Arundel County
Community College of Baltimore County (several locations)	College and University	Baltimore County
Amalgamated Transit Union Local 1300	Labor Organization	Regionwide
Casa de Maryland	Workforce Development, Immigrant Support	Baltimore City

Content Spotlight: Outside Resources

- NCATT: Where and Why Guidebook
 - Key considerations or questions readers should ask themselves while planning and pursuing implementation
- NCATT Microtransit Service Assessment Tool
 - Uses local census data to generate ridership, vehicle needs, productivity, service hours, and annual cost for transportation agencies.

Kimley *W***Horn**



January 2, 2025

Content Spotlight: Outside Resources

TCRP reports

- Synthesis 141: Literature review of 22 transit agencies with microtransit experience.
- Report 141: Resources for providing guidance on selecting performance measures and identifies peers to contact for additional research if needed.

TRANSIT COOPERATIVE RESEARCH PROGRAM

TCRP SYNTHESIS 141

Microtransit or General Public Demand–Response Transit Services: State of the Practice

A Synthesis of Transit Practice

Joel Volinski Boca Raton, FL

Subject Areas Public Transportation • Administration and Management • Passenger Transportation

Research sponsored by the Federal Transit Administration in cooperation with the Transit Development Corporation

The National Academies of SCIENCES • ENGINEERING • MEDICINE

TRANSPORTATION RESEARCH BOARD

2019

TRANSIT COOPERATIVE RESEARCH PROGRAM

TCRP REPORT 141

A Methodology for Performance Measurement and Peer Comparison in the Public Transportation Industry

> Paul Ryus Kathryn Coffel Jamie Parks Kittelson & Associates, Inc. Portland, Oregon

Victoria Perk Center for Urban Transportation Research, University of South Florida Tampa, Florida

Linda Cherrington Jeffrey Arndt Texas Transportation Institute, The Texas A&M University System Monton, Texas

> Yuko Nakanishi Nakanishi Research & Consulting, LLC New York, New York

Albert Gan Lehman Center for Transportation Research, Plorida International University Miami, Florida

Subscriber Categories
Public Transportation • Administration and Management • Planning and Forecasting

arch sponsored by the Federal Transit Administration in cooperation with the Transit Development Corporation

TRANSPORTATION RESEARCH BOARD

WASHINGTON, D.C. 2010 www.TRB.org



January 2, 2025


 \circ

The Guidebook, in summary...

- Walks local agencies through the "how-tos" of microtransit planning, implementation, and enhancements using real world examples and proven methods.
- Agencies are starting from different places and have various interests. This resource will help them understand what can work best for them and the region, creating a tailored and context-sensitive approach.

»BRTB

Microtransit Guidebook for the Baltimore Region





January 2, 2025



Thank you!

Learn more at FoursquareITP.com



Aileen M. Daney

Office Manager & Project Manager

adaney@foursquareitp.com