

Overview of the 2025-2028 Transportation Improvement Program and Associated Air Quality Conformity

Technical Committee / Interagency Consultation Group

July 2, 2024



Overview of the 2025-2028 TIP

- 166 federally-funded and regionally significant projects
 - 11 are new projects
- \$6.10 billion in proposed federal, state, local, and toll funds
 - \$2.81 billion federal; \$3.29 billion state/local
 - highway, transit, bicycle and pedestrian projects
 - maintaining, operating and expanding the transportation system
- Projects support long-range transportation goals
 - for example: safety, prosperity and economic opportunities and environmental responsibilities
- Funding limited
 - Programmed funds cannot exceed what is reasonably expected to be available from local, state, and federal sources





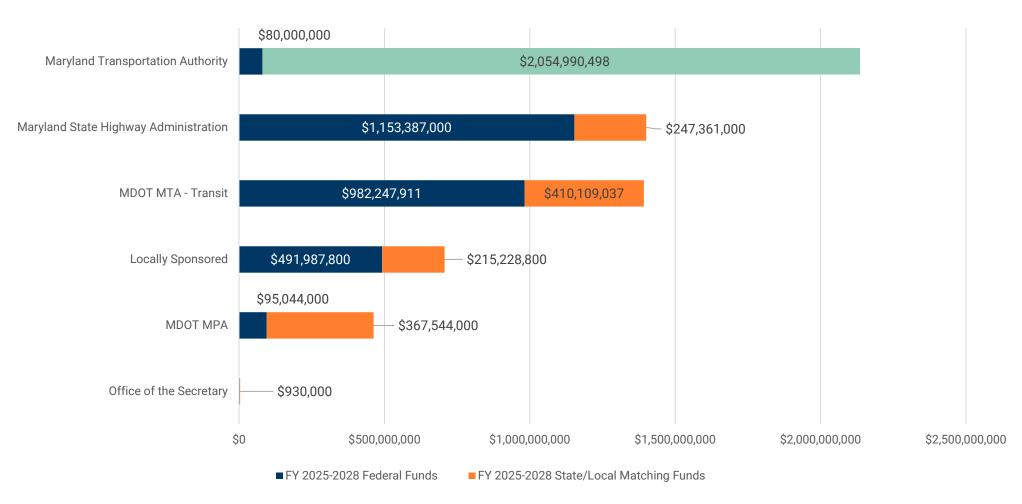


Funding in the 2025-2028 TIP



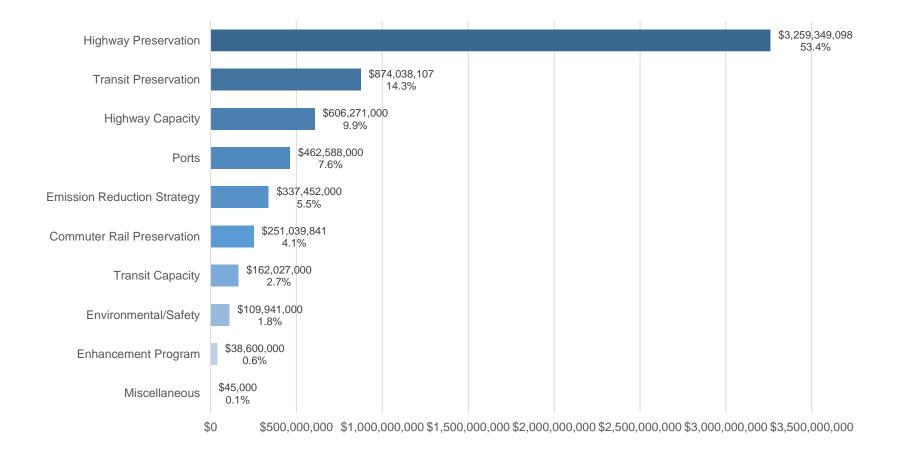


Funding in the 2025-2028 TIP





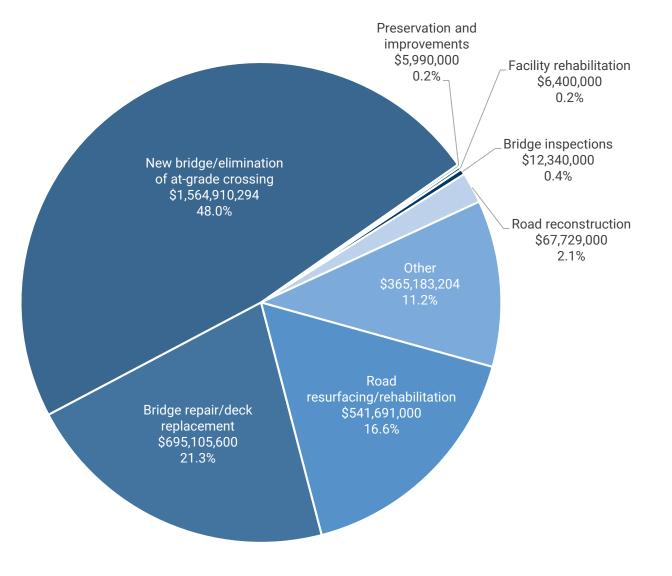
Funding in the 2025-2028 TIP







Breakdown of Highway Preservation Funds







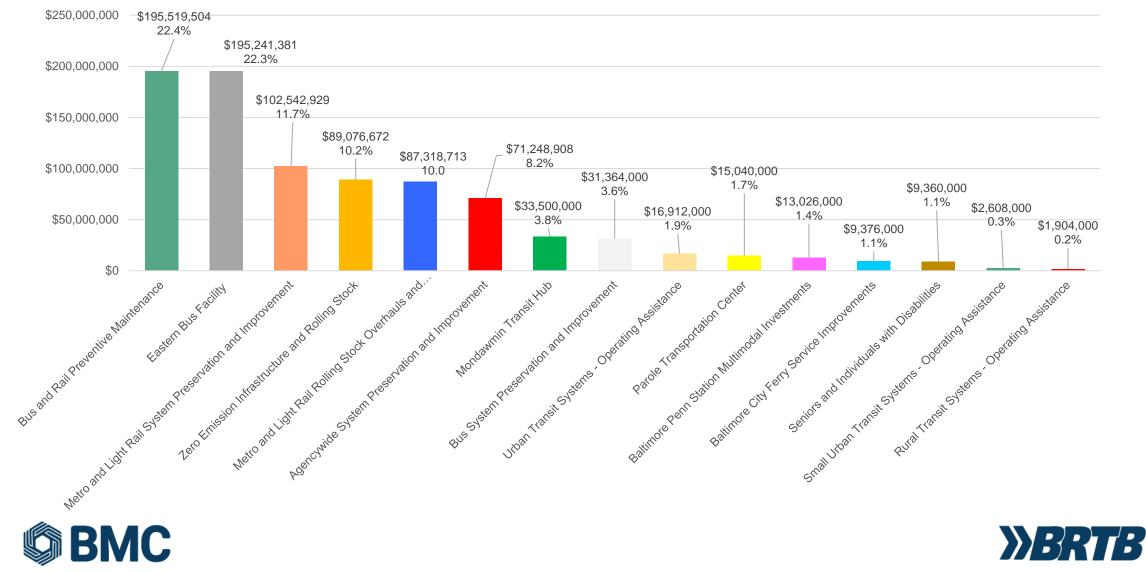
Breakdown of Highway Capacity Funds

I-95 Express Toll Lanes Northbound Extension		\$447,969,000			
I-695: I-70 to MD 43	\$47,944,000				
I-95 Southbound Part-Time Shoulder Usage	\$28,698,000				
MD 175: Sellner Road/Race Road to McCarron Court	\$25,445,000				
Woodley Road Extension to MD 715	\$10,000,000				
Hanover Road Corridor Improvement	\$10,000,000				
I-795: Dolfield Boulevard Interchange	\$8,248,000				
MD 32: Linden Church Road to I-70, Capacity & Safety Improvements	\$7,860,000				
Snowden River Parkway: Broken Land Parkway to Oakland Mills Road	\$6,070,000				
I-95 Fort McHenry Tunnel: I-95 Access Study	\$5,500,000				
I-97: US 50 to MD 32 TSMO	\$4,318,000				
Perryman Access - Mitchell Lane	\$2,000,000				
MD 3: Waugh Chapel Road/Riedel Road to MD32/I-97	\$824,000				
MD 170: Norcross Lane to Wieker Road	\$558,000				
MD 2: US 50 to Arnold Road	\$424,000				
I-695: US 40 to MD 144	\$336,000				
MD 18B: Castle Marina Road to the Kent Narrows Corridor Study	\$40,000				
MD 97: MD 140 to MD 496 Corridor Study	\$37,000				
\$0 \$50,000,000 \$100,000 \$150,000,000 \$200,000 \$250,000,000 \$300,000,000 \$350,000,000 \$400,000,000 \$450,000,000 \$500,000,000					





Breakdown of Transit Preservation Funds



2025-2028 TIP Public Involvement and MDOT MTA Program of Projects

FTA Fund Source	FY2025-FY2028 Federal		
5307C: Capital requests in urbanized areas including bus purchases, replacements, and preventive maintenance	\$418,433,172	\$105,489,329	\$523,922,501
53070: Operating assistance in urbanized areas	\$9,760,000	\$9,760,000	\$19,520,000
5310: Mobility of seniors and individuals with disabilities	\$6,740,000	\$2,620,000	\$9,360,000
53110: Operating assistance in non-urbanized areas	\$952,000	\$952,000	\$1,904,000
5337: State of Good Repair funds including preventive maintenance and MARC Improvements	\$292,063,574	\$70,134,001	\$362,197,575
5339F: Bus and Bus Facilities Formula funds	\$22,265,513	\$4,130,898	\$26,396,411
CMAQ: Congestion Mitigation and Air Quality	\$193,277,652	\$47,594,809	\$240,872,461
Totals	\$943,491,911	\$240,681,037	\$1,184,172,948



Performance-Based Planning and Programming in the TIP

Intent: Gauge progress relative to regionally established goals and strategies, guide future system preservation activities Federal Requirements: MPOs must adopt a series of 25 performance measures and targets

Measures and targets cover transit asset management, transit safety, highway safety, traffic congestion, on-road mobile source emissions, pavement and bridge condition, and travel time reliability

Performance measure: Specific metrics the region can use to assess progress towards a goal (e.g. Decrease number of highway fatalities)

Performance target: Specific levels to be reached (e.g. Decrease highway fatalities to 121 by 2030) BRTB coordinated with the state on target selection

Table II-12. 2025-2028 TIP Projects Related to Transit Asset Management

Project	TAM Target	Federal	Matching	Total TIP Funds
MARC Rolling Stock Overhauls and Replacement	Vehicles	\$38,967	\$19,739	\$58,706
Bus and Paratransit Vehicle Overhaul and Replacement	Vehicles	\$134,029	\$33,506	\$167,535
Metro and Light Rail Rolling Stock Overhauls and Replacement	Vehicles	\$69,686	\$17,419	\$87,105
Bus and Rail Preventive Maintenance	Vehicles and Infrastructure	\$156,412	\$39,100	\$195,512

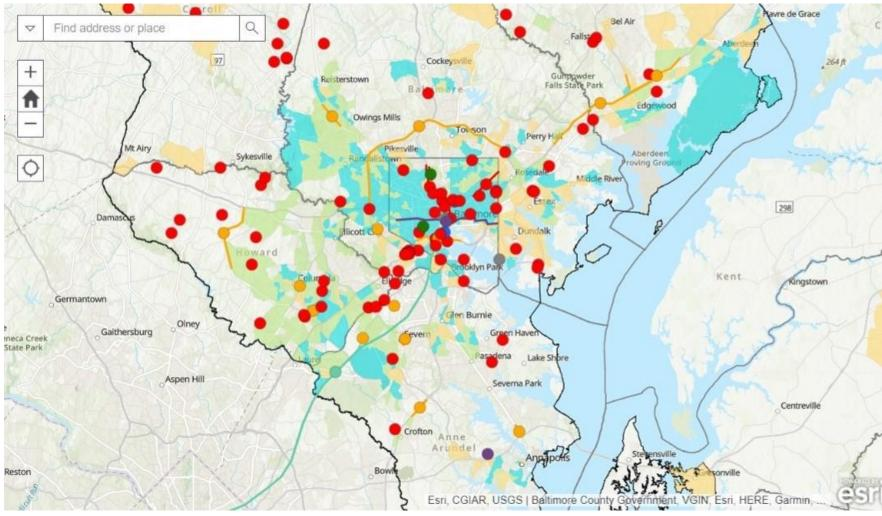


- Anne Arundel County: Odenton MARC TOD
- Baltimore City: Russell Street Viaduct Bridge Replacement
- Howard County: PRG : Elkridge to Guinness Open Gate Brewery
- MDOT SHA: I-795 Dolfield Blvd. Interchange
- Maryland Port Administration: Howard Street Tunnel
- MTA: Red Line
- MDTA: Francis Scott Key Bridge Reconstruction
- Carroll and Harford County Bridges (17)





Interactive Mapping Features







Changes made/to be made to the Draft 2025-2028 TIP

- Major changes from the draft
 - Addition of Francis Scott Key Bridge Reconstruction project
 - Addition of Baltimore City Ferry Service Improvements
 - Clarified Highway Safety Performance Measurement goals are established

Minor updates to Appendices

- Updated numerous chapters as a result of the addition of FSK
- Appendix B Updated MDOT Financial Reasonableness
- Appendix C Self Certification
- Appendix F FY 2024-2027 TIP Amendment Log
- Appendix G Public Participation
- Appendix H Added Full Resolution
- Appendix J Added Earmark Projects





Air Quality Conformity

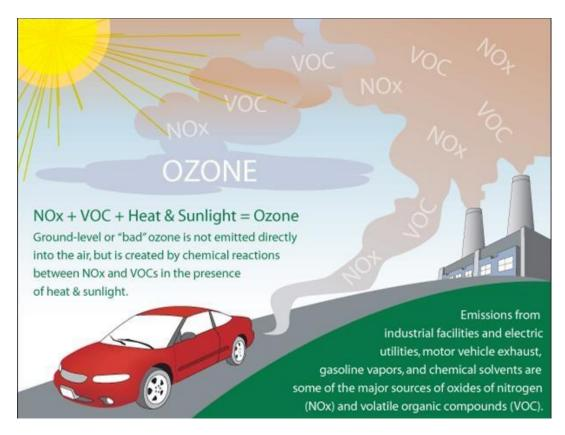
- Ensures the projects in the 2025-2028 TIP do not worsen air quality in the region, or delay the attainment of national ambient air quality standards (NAAQS).
- Requires that transportation emissions do not exceed motor vehicle emission budgets (MVEBs) in the state air quality implementation plan (SIP).
- Ties together transportation planning and air quality planning.







Air Quality Conformity



- Currently the Baltimore region is in nonattainment for the 2015 ozone NAAQS, which is 70 ppb.
- Regional Emissions Analysis: Models transportation emissions of NOx and VOC's expected from on-road mobile vehicles.
- Models emissions in particular horizon years assuming existing road and transit network, in addition to TIP and Plan projects.
- All modeled horizon years (2023, 2025, 2035, 2045, 2050) show emissions measuring below SIP budgets.



Conformity Process ICG Milestones

- 1. Methodology Letter (Which pollutants, emissions model, model run years) is developed by the ICG and sent to federal agencies for review.
- 2. Determine conformity status, either exempt/non-exempt/regionally significant for LRTP and TIP (project-by-project)
- **3**. BMC and MDE run EPA-developed emissions model. MDE supplies the official results.
- 4. Approve regional emissions analysis results for public review.
- 5. The public comment period was open until June 17th, staff review comments.
- 6. Looking to the ICG/TC to recommend approval of conformity document





Public Comment Period

- The comment period extended from May 16 through June 17, 2024
- Two virtual public meetings on June 10th
- Recorded presentation available on website
- Comments were received from individuals and organizations
 - 253 through email and PublicInput
 - 182 project ideas
- Majority of comments supported modification of the TIP to:
 - Reduce highway capacity expenditures
 - Invest more in transit, particularly in transit capacity for transit-reliant populations
 - Support local bicycle and pedestrian improvements
 - Improve road safety and reduce fatalities





For More Information

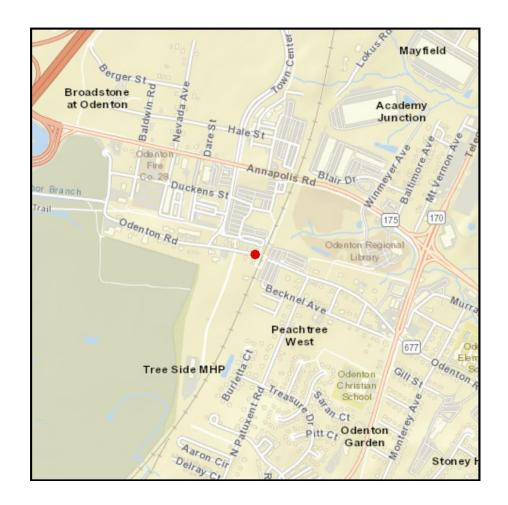
5

Keith Kucharek | Transportation Planner (TIP) 410-732-0500 x1052 | kkucharek@baltometro.org | www.baltometro.org Anna Marshall | Environmental Planner (AQ)

410-732-0500 x1050 | amarshall@baltometro.org | www.baltometro.org



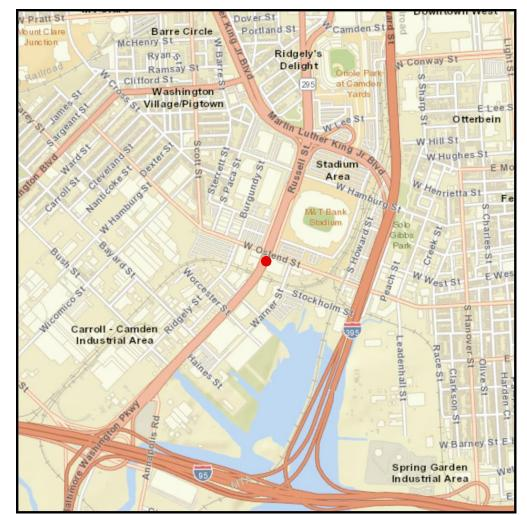
- Anne Arundel County: Odenton
 MARC TOD
 - Will replace existing surface parking with a new 1000+/- car garage
 - First phase of a multi-phase development approach
 - TIP Funding: \$53.8 million of mostly local funds
 - Year of Operation: 2026







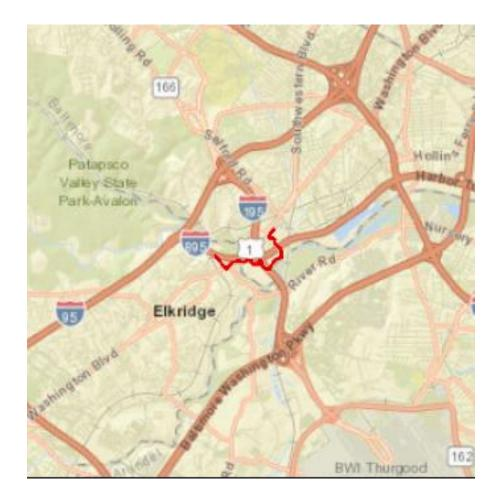
- Baltimore City: Russell Street Viaduct Bridge Replacement
 - Bridge over CSX RR and Ostend Street
 - Original Bridge constructed in 1951
 - New structure will add ADA compliant sidewalks
 - Year of Operation: 2034
 - TIP Funding: \$32.5 million (\$51.5 million Total)







- Howard County: PRG: Elkridge to Guinness Open Gate Brewery
 - Adds 1.5 mile 10-foot wide shared-use path
 - Part of the overall 40 mile PRG
 - TIP Funding: \$1.45 million
 - \$1.25 Howard County grant and \$500,000 from Baltimore County for engineering
 - Year of Operation: 2026







MDOT SHA: I-795 Dolfield Blvd. Interchange

- Includes widening of I-795 from Owings Mills Blvd. to Franklin Blvd.
- Includes TSMO Strategies
- Will improve access to the planned growth corridor along Red Run Blvd.
- \$6.7 million programmed (\$143.6 Million total)
- Year of Operation: 2032





- Maryland Port Administration: Howard Street Tunnel
 - Reconstructs 126-year old tunnel to allow double stacked trains from the Port of Baltimore
 - 21 other bridges between Baltimore and Philadelphia need improvements to provide enough vertical clearance
 - \$429.5 million programmed (\$565.1 million total cost)
 - Year of Operation: 2027

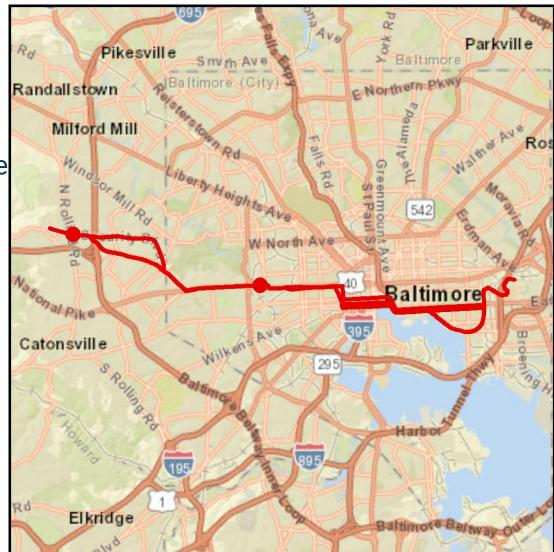






• MDOT MTA: Red Line

- Provides an east-west high-capacity, highfrequency transit line from downtown Baltimore to Woodlawn
- Improves connectivity to existing services
- Provides transportation choices
- \$150.8 million programmed
- Anticipated completion 2035







- Maryland Transportation Authority: Francis Scott Key Bridge Reconstruction
 - New bridge will be located in the previous location
 - Will reopen a major section of I-695 which is essential to the efficient movement of freight and economic opportunities
 - TIP Funding: \$1.5 billion in MDTA Toll Revenues
 - Federal funding has yet to be determined
 - Year of Operation: 2029

