CMAQ On-road Mobile Source Emissions Reductions FFY 2022-2025 Targets FFY 2018-2021 Performance

Presentation to BRTB Inter-Agency Consultation Group

June 15, 2022 Virginia Burke, Maryland Department of Transportation Rebecca Bankard, Michael Baker International

Agenda

- Background & Applicability
- FFY2022-2025 Targets & Projects
- FFY2018-2021 Performance



Background & Applicability

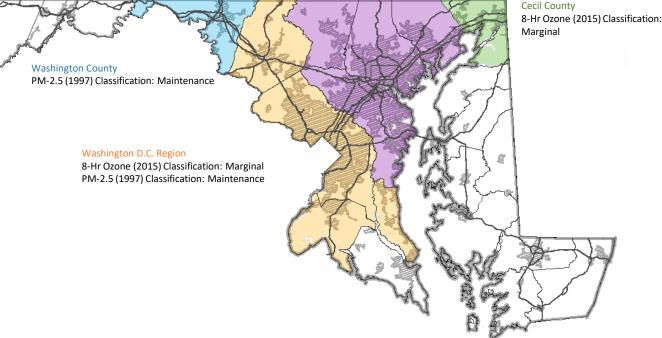
Background

- Meet requirements of Clean Air Act
- Flexible funding source for transportation projects & programs that improve air quality and relieve congestion
- Reduce mobile source emissions in areas designated as:
 - Non-attainment area
 - Maintenance areas
- State DOTs are required to set targets:
 - Criteria pollutant
 - Ozone, PM_{2.5}, PM₁₀, CO
 - Precursors
 - VOC & NOx



Maryland's Non-attainment & Maintenance Areas

Baltimore Region8-Hr Ozone (2015) Classification: MarginalPM-2.5 (1997) Classification: Maintenance

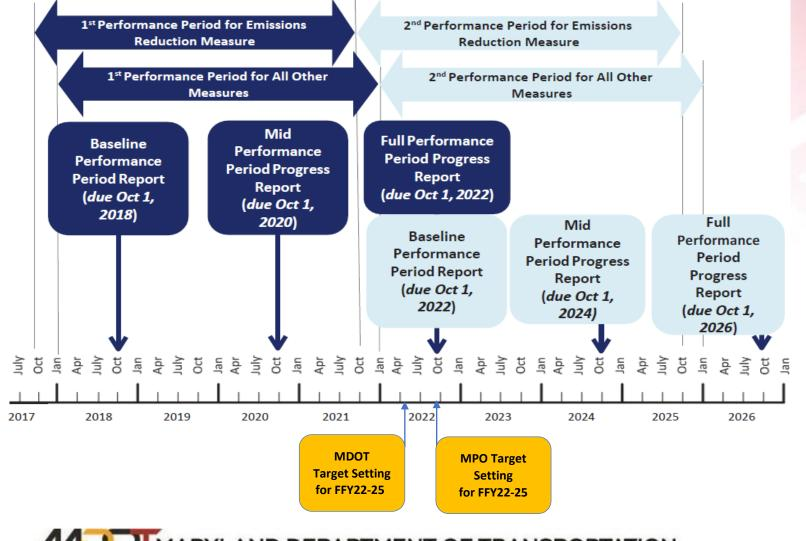


MPO Applicability

Measure	Component	MDOT	CAMPO	НЕРМРО	ТРВ	BRTB	WILMAPCO	S/W MPO	C-SM MPO
	PM 2.5								
	Ozone (2008)	x			X	X	x	x	x
NAAQS	Ozone (2015)	x			X	X	x	1000	x
	СО								
D	VOCs	x			X	X	х	x	X
Precursors	NOx	x			X	x	x	x	x
Establish 2- and 4-year targets & CMAQ Performance Plan?			1	N/A	x	x	x		iired to set 4-year rgets.



Timeline



MOTMARYLAND DEPARTMENT OF TRANSPORTATION

Statewide Targets & Projects

FFY 2022-2025 Methodology

Combined approach:

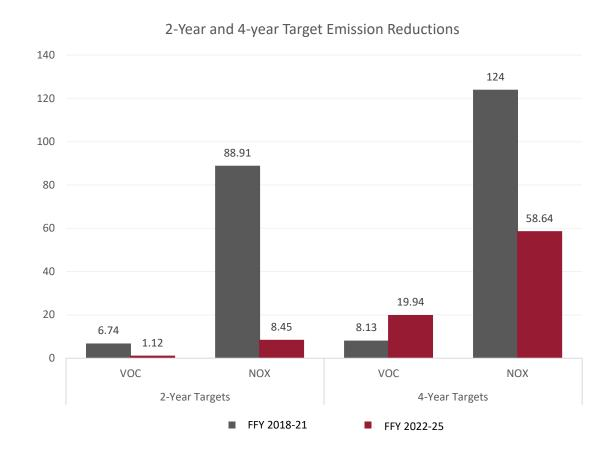
- Historic trends
 - Emission reductions from the FFY 2014-17 and FFY 2018-21 performance periods
- Anticipated Programmed CMAQ projects
 - MTA BEBs, Purple Line Crescent Trail; LOTS Ridesharing; LOTS Guaranteed Ride Home
 - SHA Sidewalk improvements, pedestrian facilities, Smart Signal projects, park & ride improvements; congestion mitigation measures
- Adjustments for:
 - Outlier projects Omitted
 - Altered commute patterns & Covid rebound
 - Declining emission rates of LDVs

-MAQONE -FHWA Emissions Calculator Toolkit -TRIMMS

Tools

MOTMARYLAND DEPARTMENT OF TRANSPORTATION

Statewide Targets



Statewide Targets • Sum of emission reductions from SHA & MTA projects MPO Targets • Allocated to MPO based on: • project location • historic project location trends

Target Emission Reductions by MPO

	2-Year Target	(Sum FY22-FY23)	4-Year Target (Sum FY22-FY25)		
State/MPO	Sum of Emission VOC	s Benefits (kg/Day) NOX	Sum of Emissions Benefits (kg/Day) VOC NOX		
BRTB	0.87	6.64	13.63	43.27	
ТРВ	0.21	1.71	6.24	15.19	
WILMAPCO	0.04	0.10	0.07	0.18	
MDOT (statewide)	1.12	8.45	19.94	58.64	



FFY 2022-2025 Projects

MPO	Project Description	Type of Project	FFY
	Battery Electric Bus Procurement	Transit Improvements	2024/2025
BRTB	Battery Electric Bus Charging Infrastructure	Transit Improvements	2023/2024
	LOTS Ridesharing Program	Ride Sharing	2024
	LOTS State of Maryland Guaranteed Ride Home – Baltimore Region	Ride Sharing	2024
	Purple Line Capital Crescent Trail Construction (3.3 Mile Trail)	Bicycle/Pedestrian Facility	2023
	LOTS State of Maryland Guaranteed Ride Home – Washington Region	Ride Sharing	2024
TRB	Sidewalk improvements/pedestrian facilities in Prince George's, Montgomery, and Frederick counties	Bicycle/Pedestrian Facility	2022-2025
	Smart Signal projects in Prince George's County	Congestion reduction/traffic flow improvements	2024
	Park and Ride facility improvements- Emmitsburg Park and Ride (MD 140)	Ride Sharing	2024-2025
	MD 7D - MD 281 to Cresswell Avenue	Sidewalks	2024-2025
	MD 222 - Cedar Corner Road to Saint Marks Church Road	Sidewalks	2024/2025
WILMAPCO	US 40 - @ Nottingham Road	Geometric Improvements	2023
	MD 7/MD 281 - South Street to Hermitage Drive	Sidewalks	2023-2025
	MD 268 - Main Street to MD 279	Sidewalks	2023-2025



FFY 2018-2021 Methodology

Combined approach:

- Historic trends
 - Avg emissions from FFY 2014-17 for SHA CMAQ projects
- Programmed CMAQ projects
 - MTA bus replacement FY 2018-21
- Adjustments for:
 - Federal vehicle & fuel standards for LDVs

Setting Targets

- Statewide Targets:
 - Sum of emission reduction from SHA & MTA projects
- MPO Targets
 - Allocated based on project location

Projects

New

- Received CMAQ funding during FFY
- Emissions benefits were claimed for the current FFY

Subsequent

- Continuing from previous FFY
- Emission benefits were taken in previous FFY
- CMAQ funding was obligated or de-obligated during the FFY

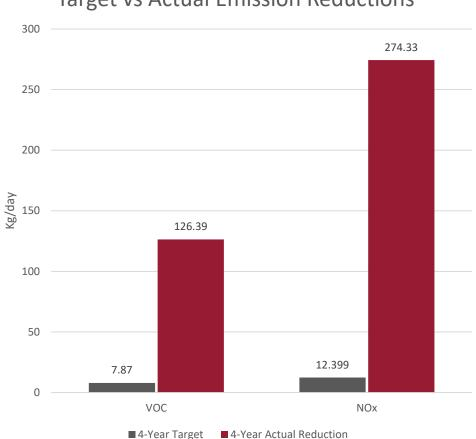
Tools

-MAQONE

-FHWA Emissions Calculator Toolkit



FFY 2018-2021 Baltimore Region



Target vs Actual Emission Reductions

• Targets

- Met 2-year and 4-year targets for VOC & NOx
- 11 Projects with emission reductions

Top 3 Projects for VOC Reductions

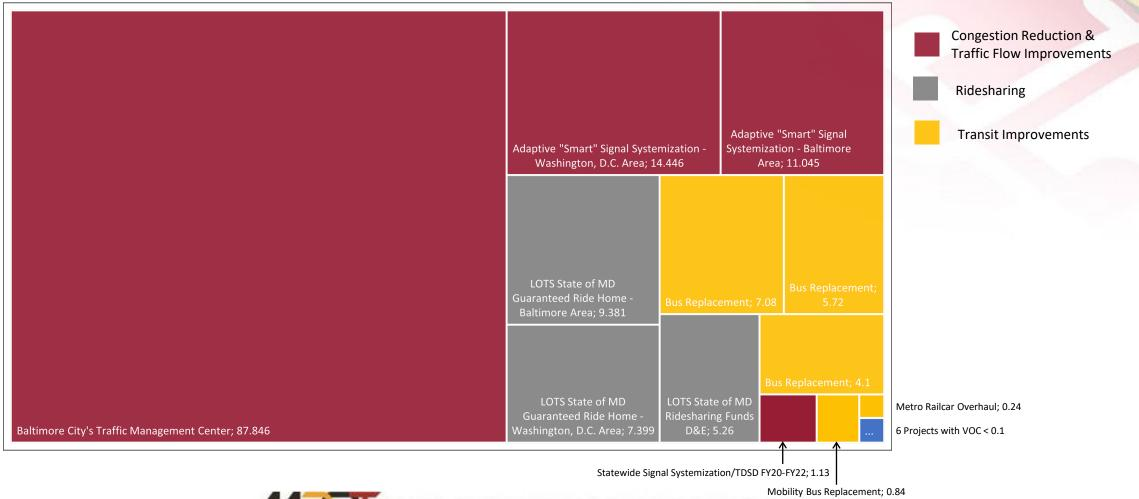
Project	Туре	VOC (kg/day)
Baltimore City's Traffic Management Center	Congestion Reduction and Traffic Flow Improvements	87.846
Adaptive "Smart" Signal Systemization	Congestion Reduction and Traffic Flow Improvements	11.045
LOTS State of MD Guaranteed Ride Home	Ride Sharing	9.381

Top 3 Projects for NOx Reductions

Project	Туре	NOx (kg/day)
Bus Replacement	Transit Improvements	74.59
Adaptive "Smart" Signal Systemization	Congestion Reduction and Traffic Flow Improvements	56.882
Bus Replacement	Transit Improvements	46.14

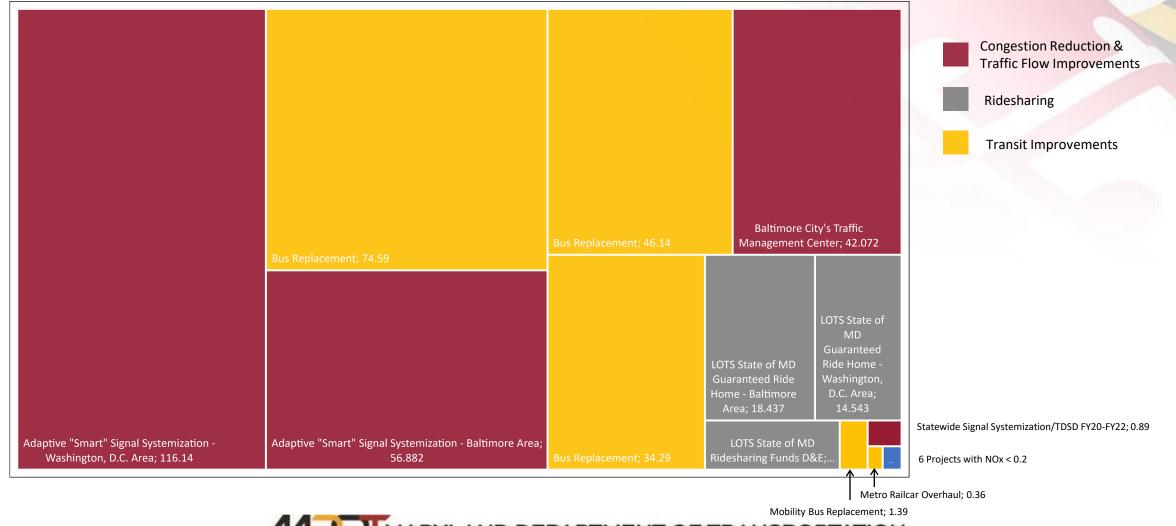


FFY 2018-2021 All Projects VOC Emission Benefits by Project Type



Mobility Bus Replacement; 0.8

FFY 2018-2021 All Projects NOx Emission Benefits by Project Type



MODING BUS REPIRCENTION

FFY 2022-2025 – Recommended targets

	2-Year Target	(Sum FY22-FY23)	4-Year Target (Sum FY22-FY25)		
State/MPO	Sum of Emission VOC	s Benefits (kg/Day) NOX	Sum of Emissions Be VOC	enefits (kg/Day) NOX	
BRTB	0.87	6.64	13.63	43.27	
ТРВ	0.21	1.71	6.24	15.19	
WILMAPCO	0.04	0.10	0.07	0.18	
MDOT (statewide)	1.12	8.45	19.94	58.64	

Baltimore Region Projects	Type of Project	FFY
Battery Electric Bus Procurement	Transit Improvements	2024/2025
Battery Electric Bus Charging Infrastructure	Transit Improvements	2023/2024
LOTS Ridesharing Program	Ride Sharing	2024
LOTS State of Maryland Guaranteed Ride Home – Baltimore Region	Ride Sharing	2024

