MTA Overview

Baltimore Regional Transit Commission February 2, 2024



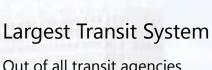
MARYLAND TRANSIT ADMINISTRATION

Maryland Transit Administration

6

Service Modes

Core Bus, Light Rail, Metro, Mobility, MARC, and Commuter Bus



Out of all transit agencies in the United States by total ridership in 2022

15th

Core Bus

Serves Baltimore region with over 60 routes; largest mode by ridership; network redesign launched in 2017; 10th largest bus system in United States



Light Rail

33 stations from Hunt Valley to Cromwell and BWI Airport; 57 miles of track; mid-life overhaul of vehicles underway

~3,400

Employees

1,500 operators, 700 mechanics, 80% union



Metro

Heavy rail service with 14 stations from Owings Mills to Johns Hopkins Hospital; fleet replacement underway

In Total Asset Value

Includes assets for which

MTA has direct capital

responsibility

\$12.6B

Mobility

Paratransit service for individuals with disabilities who are unable to use the MTA fixed route system; service is contracted

~\$1B

Operating Budget

For FY24, includes contracted service, salaries & benefits, LOTS

MARC

Commuter rail service with 3

lines; 42 stations in MD, WV,



Capital Budget

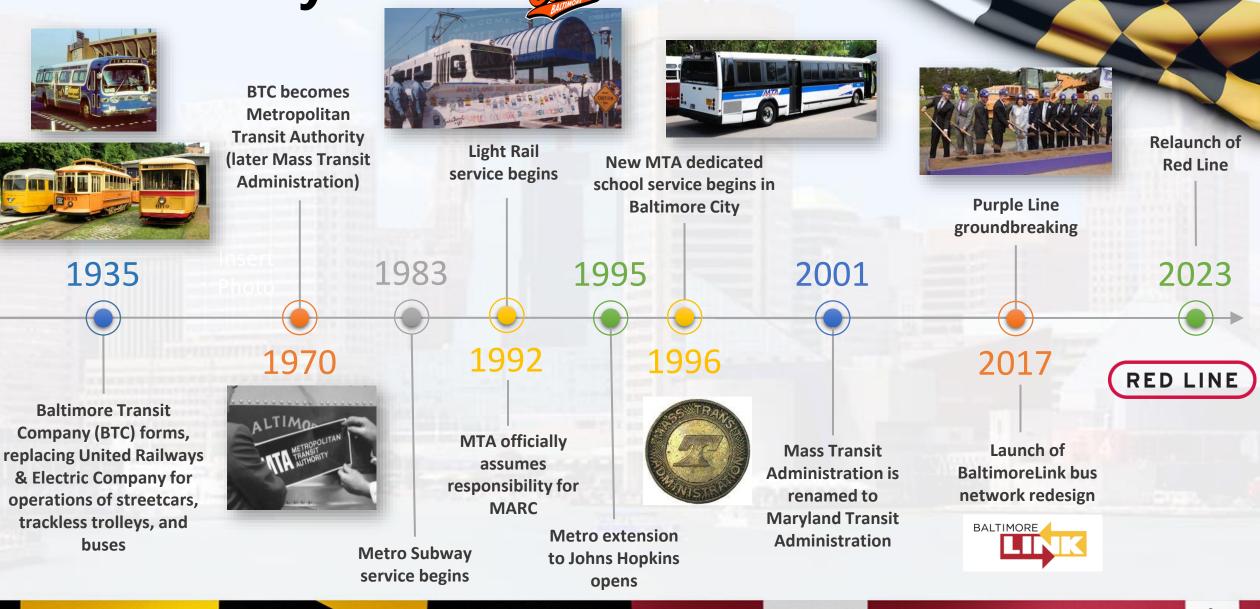
For FY24-29, major projects include vehicle overhauls & replacements, transit facilities



Commuter Bus

Peak-period limited-stop bus service; 4th largest system in United States; service is contracted

MTA History



MTA Agency Overview

- Headquarters at 6 Saint Paul Street in Downtown
 Baltimore
- Provides funding and statewide assistance to Locally Operated Transit Systems (LOTS) throughout Maryland
- Serves as primary transportation service for Baltimore City Public Schools
- Operates the MTA Police Force
 - Over 150 officers and 80 civilian employees
- Purple Line under construction in Montgomery and Prince George's Counties

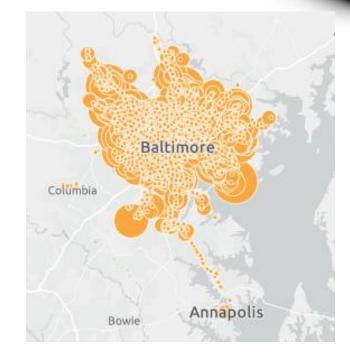


The Importance of Public Transit

- Economic benefits
 - Nearly 9 out of 10 trips on public transit directly impact the local economy
 - Every \$1 invested in public transportation generates \$5 in long-term economic returns to the region
 - For every \$1 billion invested in public transportation, nearly 50,000 jobs are created or sustained across the entire economy
 - Public transit is a key factor in business site selection
- Environmental benefits
 - A typical trip on public transit emits 55% fewer greenhouse gas emission than driving or ridehailing alone
 - Public transit's carbon output has improved over time emissions per passenger mile in 2018 were 26% lower than 2005
 - More people riding transit is crucial to meeting Maryland's climate and sustainability goals
- Safety benefits
 - Public transit is 10 times safer per mile than by car
- Congestion benefits
 - If every weekday MTA trip was a single occupancy vehicle, the length of cars would cover the distance between Baltimore and Atlanta
- Equity benefits
 - Affordable, accessible public transportation can help reduce race and income disparities
- Public transportation isn't only for those who ride it

Public Transit and the Baltimore Region

- Transit represents over 10% of commutes in Baltimore City
- Forty percent of the region's 2.6 million residents live within 1/2 mile of a train station or 1/4 mile of a bus stop
 - 50 percent of the region's 1.2 million jobs are accessible by bus or rail
- MTA serves major points of interest throughout the region and state
 - Includes access to nearly 800,000 jobs and over 200 employment centers
 - Includes access to over 180 grocery stores and 29 hospitals
 - Commuter services and connections to DC
- ~30% of Baltimore households have no access to a vehicle
 - Over 80% of Core Bus riders
 - MTA serves over 94,000 households without access to a vehicle
- Over a third of Core Bus riders have <\$20k household income
- Owning a car in Baltimore costs around \$14,000 a year
 - Since 2019, the average cost of purchasing new cars has increased 30% (used cars have increased 40%)








Core Bus

- Four tiers of service
 - CityLink
 - LocalLink
 - Express Bus
 - QuickLink
- Nearly 50 million rides in 2023 – Represents 80% of MTA ridership
- ~800 buses in fleet
- 4 bus divisions throughout Baltimore City
 - Bush
 - Eastern
 - Kirk
 - Northwest
- More than 4,000 bus stops throughout Baltimore region
- Transitioning fleet to zero-emission vehicles

Light Rail

- Light rail line with 57 miles of track
- 33 stations from Hunt Valley to Cromwell and BWI Airport
- Maintenance and operations facilities at North Ave and Cromwell
- More than 3.5 million rides in 2023
- Mid-life overhaul of 52 vehicle fleet nearly complete
 - Planning underway for new, accessible vehicle replacement





Metro

- Heavy rail line with 34 miles of track
- 14 stations from Owings Mills to Johns Hopkins Hospital
- Maintenance and operations facilities at Wabash and Old Court
- Nearly 2 million rides in 2023
- Fleet in process of being replaced with new railcars and signaling system
 - First test railcars arrived in 2023

Mobility

- Paratransit service for individuals with disabilities who are unable to use the MTA fixed route system
- Over 2.6 million rides in 2023
- Service provided by 3 contractors
 - Transdev
 - First Transit
 - MV
- ~550 vehicles in fleet



MARC

- Three lines
 - Penn Line
 - Camden Line
 - Brunswick Line
- 3.7 million rides in 2023
- Contracted service
 - Penn Line: Amtrak (also owns tracks)
 - Camden & Brunswick: Bombardier (CSX owns tracks)
- 202 route-miles of commuter rail services
- 42 stations in MD, WV & DC










MTA 131-C

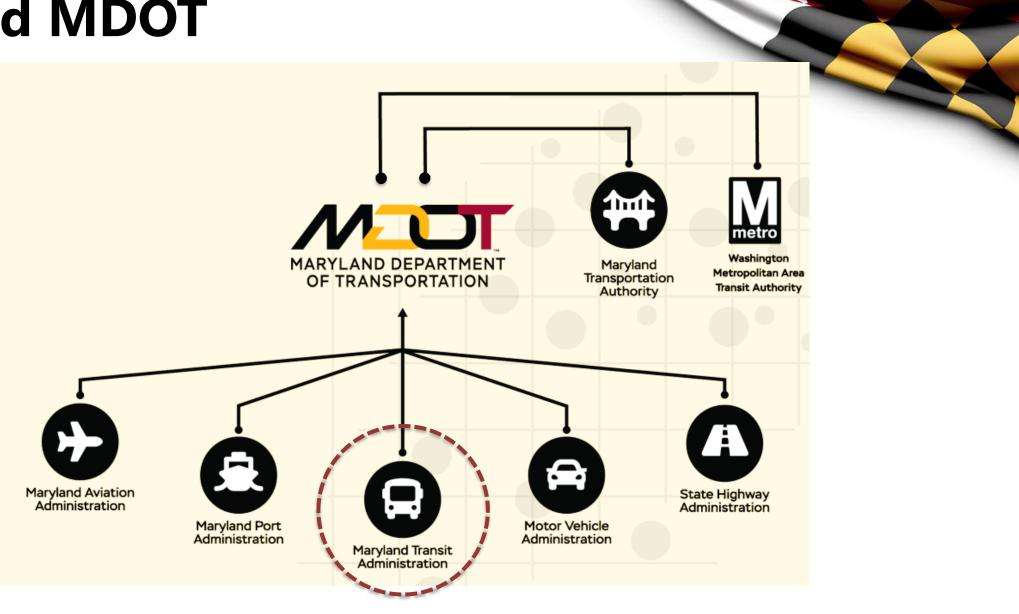
Commuter Bus



Commuter Bus

- Peak-period limited-stop bus service
- 36 routes across Maryland
 24 routes serving DC
- Contracted service
 - Keller
 - Martz
 - Dillon's
 - Atlantic Coast
 - Academy
 - Eyre
- 1.2 million rides in 2023

MTA and MDOT



MTA's Workforce

- Agency has 3,602 PINs
 - 3,425 number filled
 - 177 vacancies
 - ~4.9% vacancy rate
- MTA has collective bargaining agreements with:
 - Amalgamated Transit Union Local 1300 (operators and mechanics)
 - OPEIU Local 2 (administrative)
 - AFSCME Local 1859 (MTA Police)
 - MCEA (MTA Police Sergeants, currently in negotiations)
- Recent hiring efforts
 - Increased recruitment
 - On-site hiring events
 - MTA staff available to discuss job opportunities, explain the hiring process and answer questions
- Recent Union agreements
 - Wage increases
 - Nearly 10% increase in the starting wage for all newly hired bus and rail operators
 - Decreased timeline to achieve top pay rate
 - Top rate after 3 years with agency
 - Competitive pay with regular raises and overtime potential



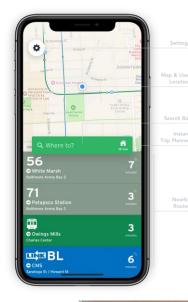


Employee Engagement



- Inreach program
 - Improved communications between frontline employees and management
- Half Day with Holly
 - Employees invite Administrator to shadow them for a half day
- Employee wellness program
 - Coordinate with our Union's health benefits provider for quarterly events throughout the agency
 - Themes of nutrition, fitness, mental wellbeing, among others
- Transit Worker Appreciation Week

Interacting With Our Riders


















r/baltimore • 3 mo. ago

AMA

Hi Reddit! I'm Holly Arnold, Administrator of the Maryland Transit Administration. AMA!

Hi r/baltinore l. I'm Holly Arnald from MTA Ask me anything l







MTA Performance Metrics

MTA Customer Experience Dashboard













Local Bus

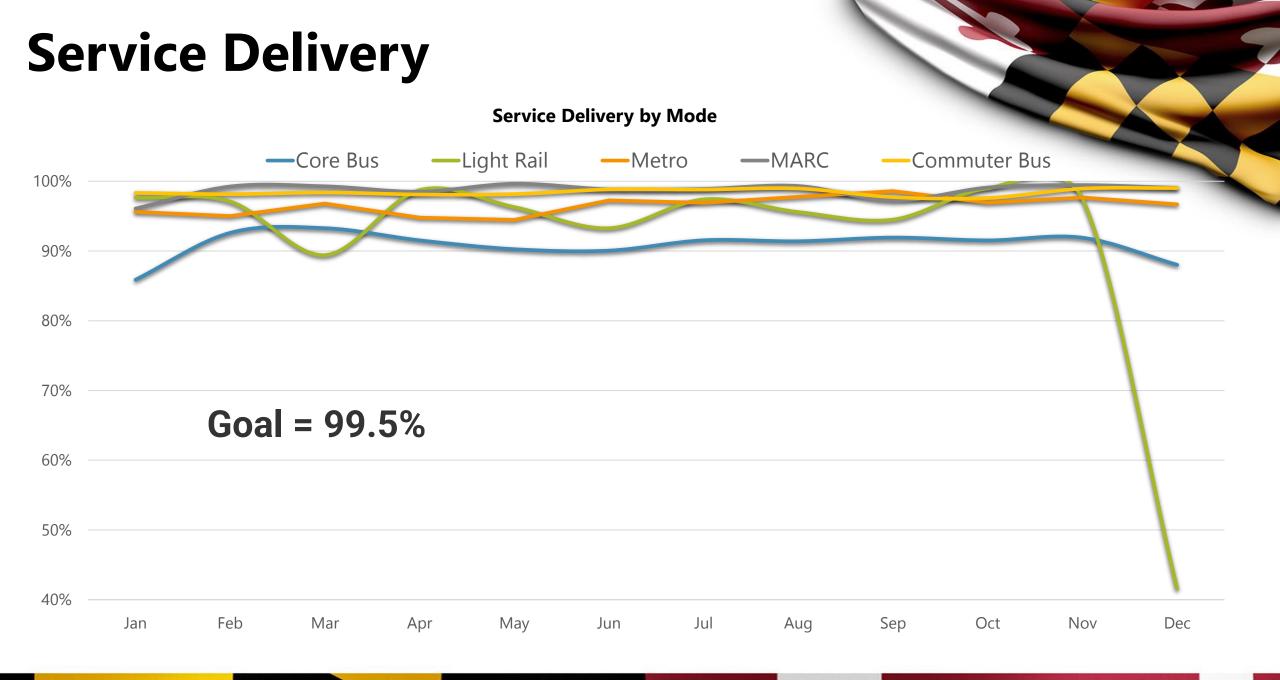
Light Rail Metro Subway

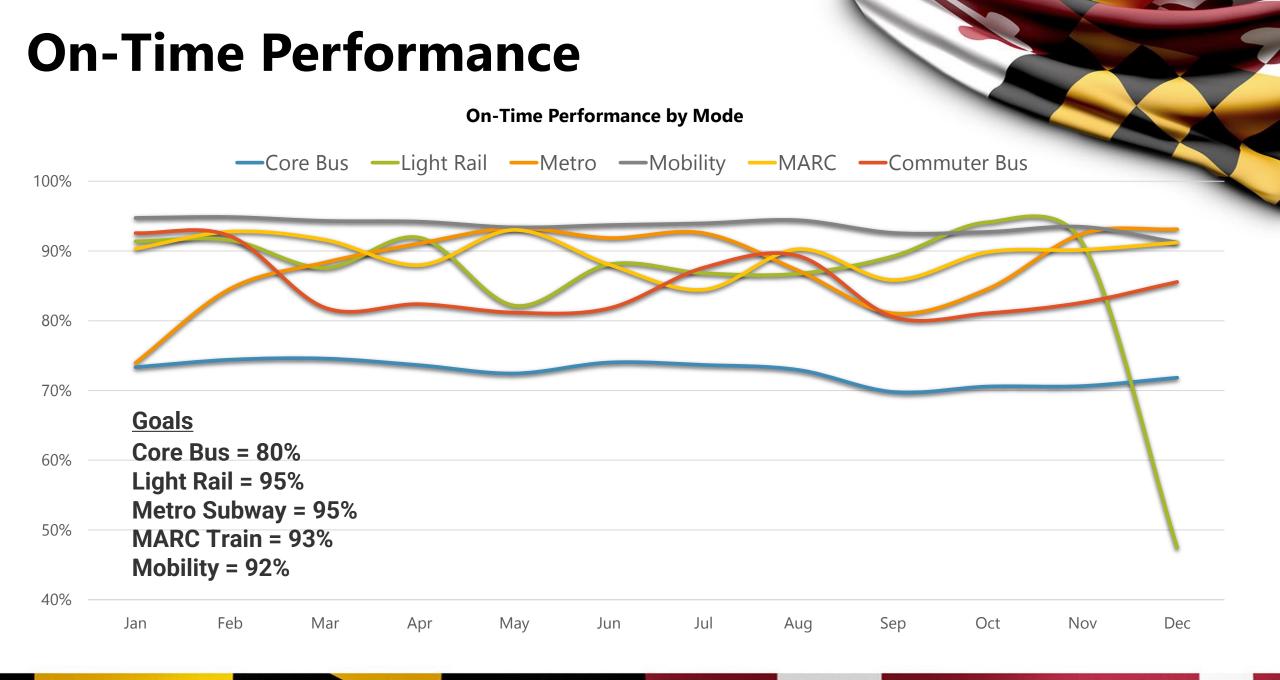
MARC

Commuter Bus Mobility

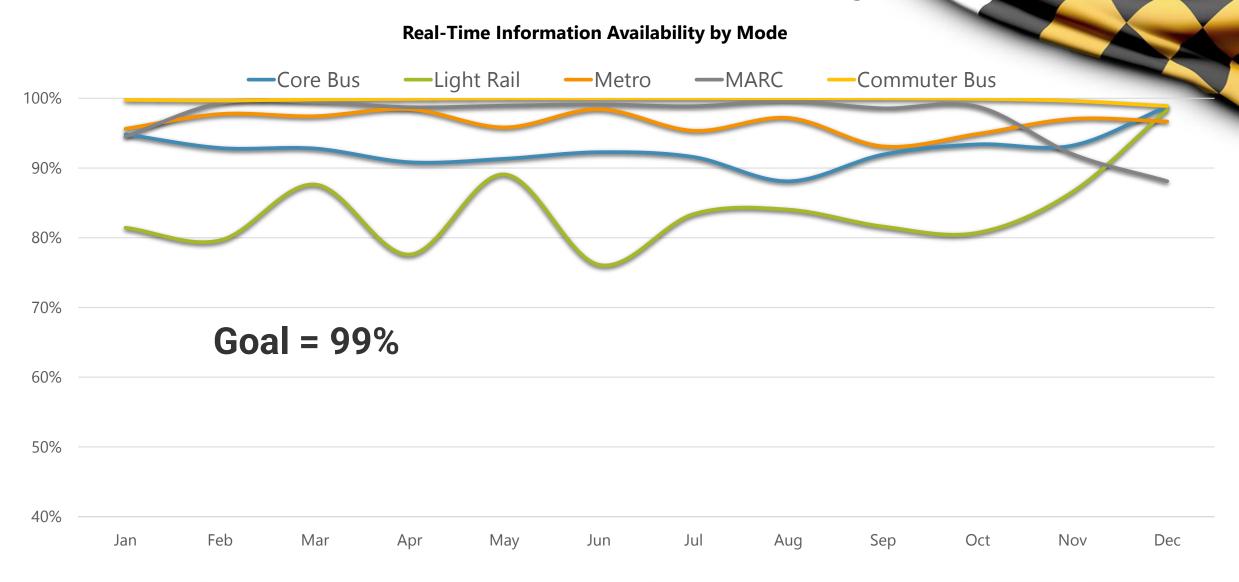
- Service delivery
 - Percentage of scheduled hours operated
- On-time performance
 - Comparison of departures times to published schedules
- Real-time information availability
 - Share of trips with real-time information
- Real-time prediction accuracy

- Mobility fixed-route equivalency
 - Percentage of Mobility trips completed within the same amount of time or less when compared to MTA's fixed-route services
- Vacancy rate
- Ridership





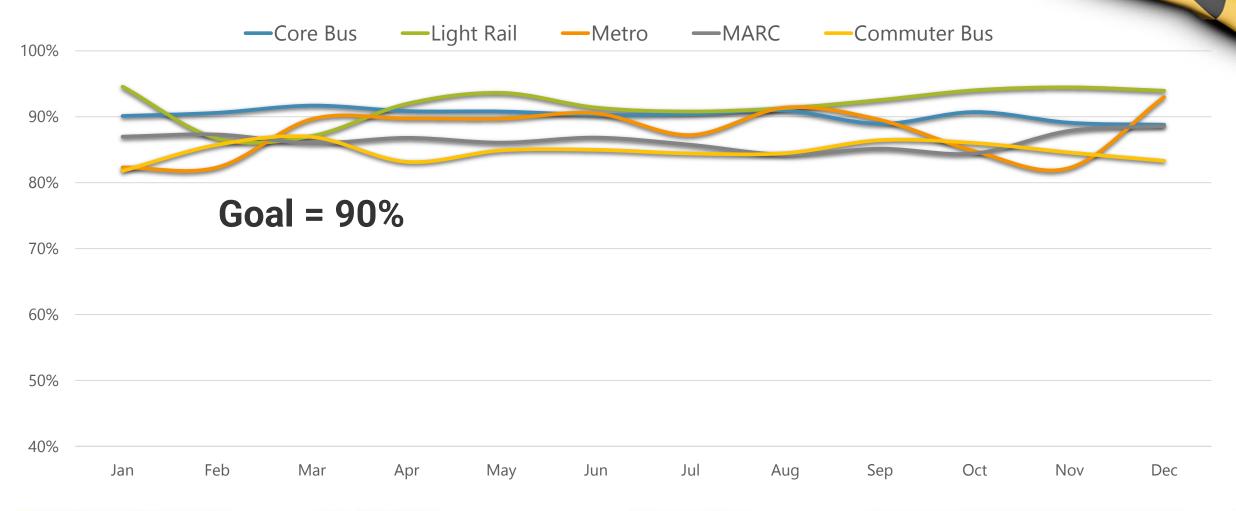
Real-Time Information Availability



Real-Time Prediction Accuracy

Measures every prediction up to 30 minutes out for each stop and compares to actual departure time

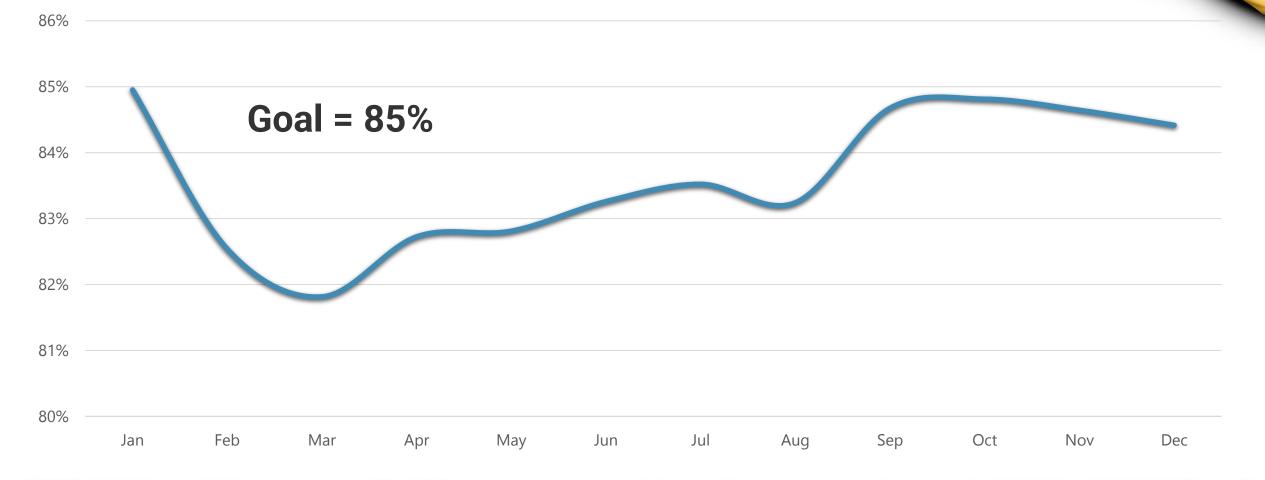
Real-Time Prediction Accuracy by Mode

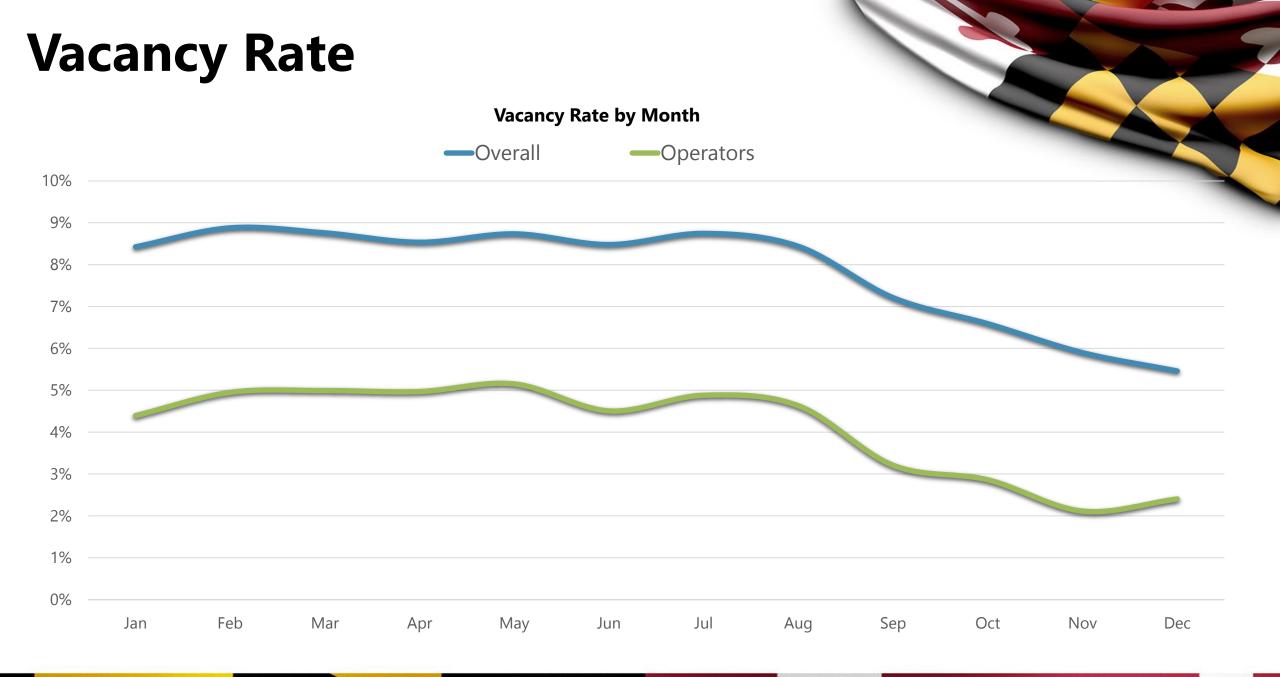


Mobility Fixed-Route Equivalency

Measures every prediction up to 30 minutes out for each stop and compares to actual departure time

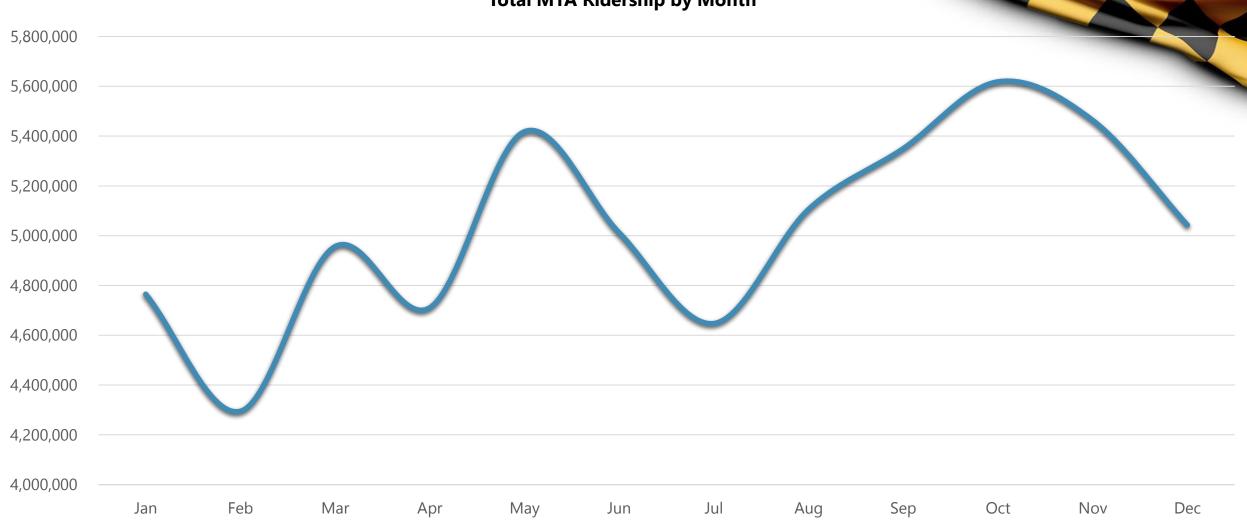
Mobility Fixed-Route Equivalency by Month





Ridership

Total MTA Ridership by Month



Recent MTA Accomplishments





Investing in our

Workforce

Growing the System

Red Line relaunch North-South feasibility study In Delaware and Virginia MOUs Purple Line construction Int QuickLink 40

Reduced vacancy rate Increased operator wages Onsite job fairs

Internal leadership program

Pursuing & Receiving Discretionary Grants

GRANT

More than \$6 billon awarded



Modernizing Our Fleet

Zero-emission buses First new Metro railcars Planning for Light Rail

Ridership is up on all modes