



## **Bike to Work Week 2025 Update**

May 21, 2025





# **Registration Update**

As of May 19 2025

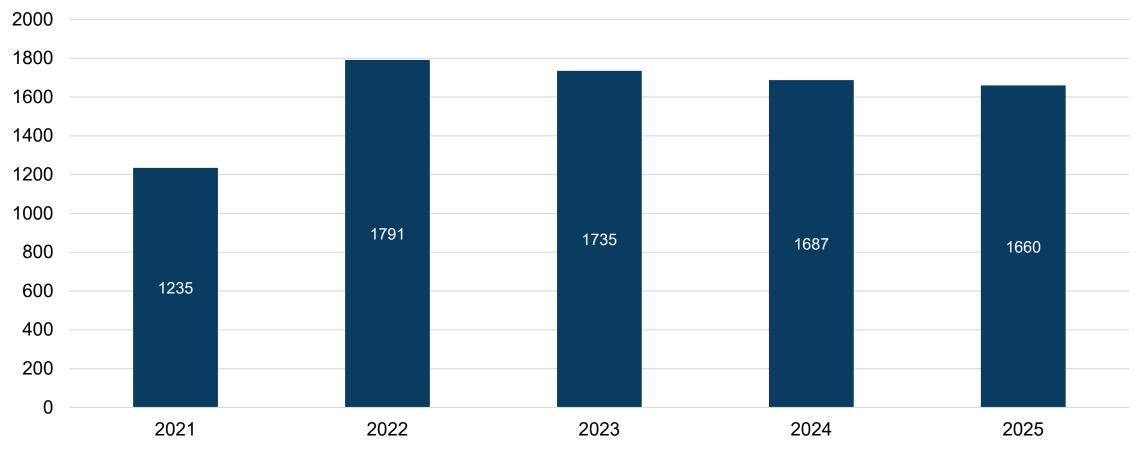
County	Number Registered
Anne Arundel County	191
Baltimore City	805
Baltimore County	219
Carroll County	27
Harford County	120
Howard County	291
Queen Anne's County	7

Total: 1,660



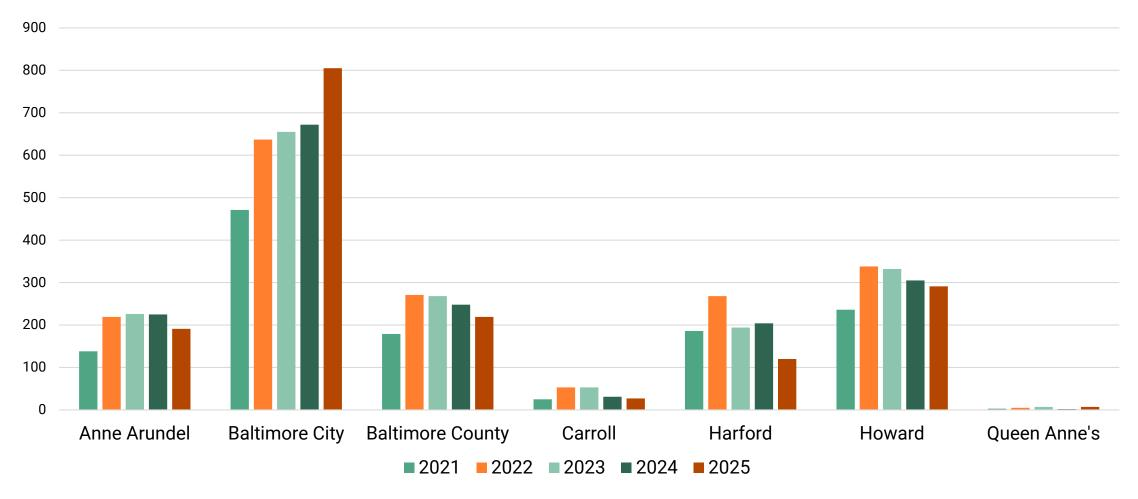


# Registrations by Year (2021-2025)





## **Registrations by County by Year (2021-2025)**

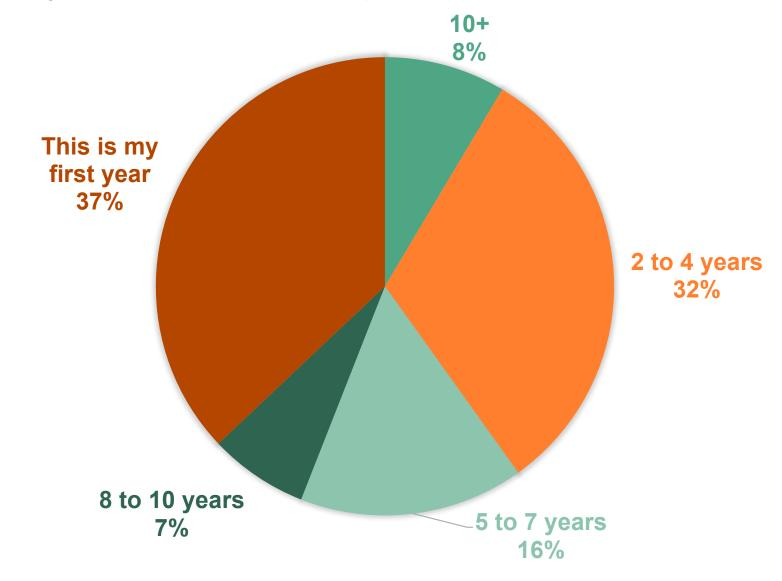






### **How Many Years Have Registrants Participated?**

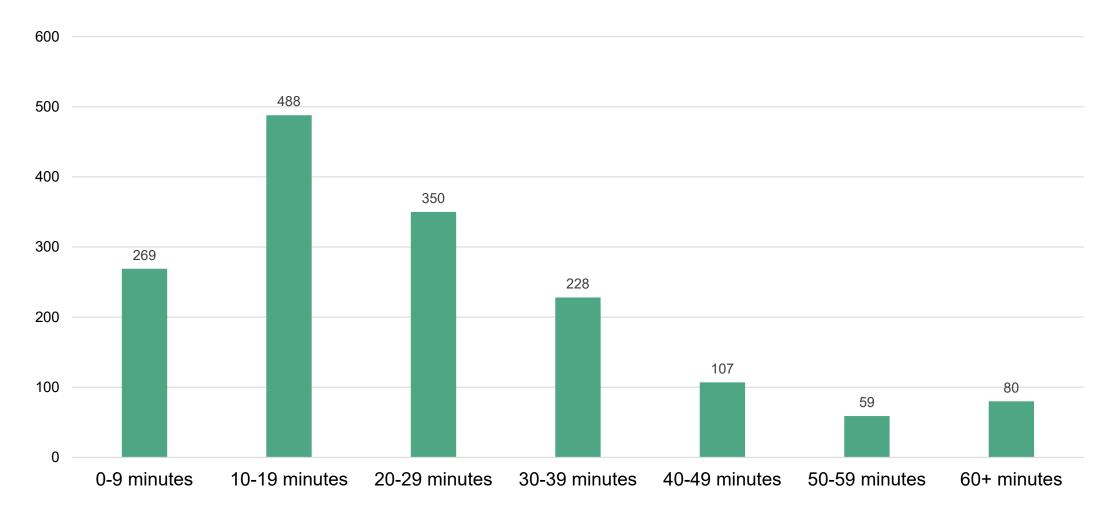
The majority of participants joined B2W after the COVID-19 pandemic began







### **Commute Time**







### **Advertisements**

Medium	Reach	Budget
WBALTV (Digital)	500,000 impressions	\$3000
Baltimore magazine (Digital)	100,000 impressions	\$1,500
Latin Opinion Baltimore (digital, Spanish)	23,000 monthly visitors	\$350
Social Media: Nextdoor + Facebook + Instagram	742,134 impressions	\$4037





## Pitstops, Pickups, and Group Rides

- 21 celebratory events throughout the region including:
  - 12 in Baltimore City
  - 3 in Baltimore County
  - 2 in Harford County
  - 3 in Anne Arundel County
  - 1 in Howard County
- 18 bike store partner t-shirt pickup locations throughout the region
  - 6 in Anne Arundel!







## Pitstops, Pickups, Group Rides, and Happy Hours







# Pitstops, Pickups, Group Rides, and Happy Hours









### **For More Information**

### Marium Sultan | Multi-Modal Planner

410-732-0500 x1027 | msultan@baltometro.org | www.baltometro.org

