Pedestrian and Bike Data Before and After Improvements. Montgomery Road, Elkridge, Howard County

Chris Eatough, 1/17/24







- Before County
 - June 1 June 7, 2022
- After Count
 - Oct 23 Oct 30, 2023
- Description
 - New sidewalk on both sides of Montgomery Rd between Rowanberry Dr and Timberlee Rd
 - New pedestrian crossing across
 Montgomery Rd with refuge island
 just west of Steepridge Dr

Purpose of counts

Quantify change in bicycle and pedestrian volumes after implementation of new sidewalks and pedestrian crossing





BMC 8

Montgomery Road after improvements

 New sidewalks both sides

 New crosswalk with refuge island







Ped/Bicycle Crosswalk Counts







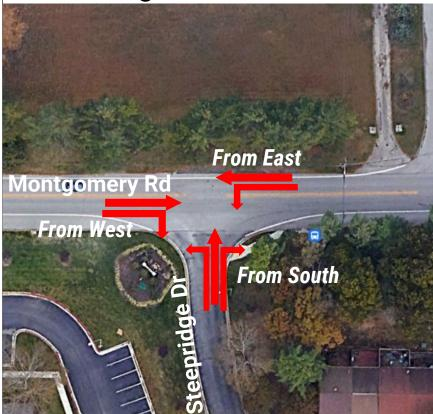
Pedestrian Screenline Count Locations





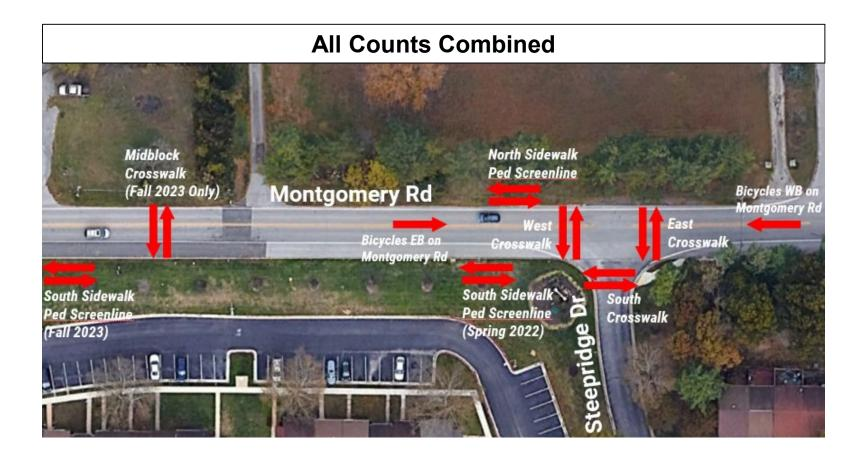


On Road Bicycle Turning Movement Count





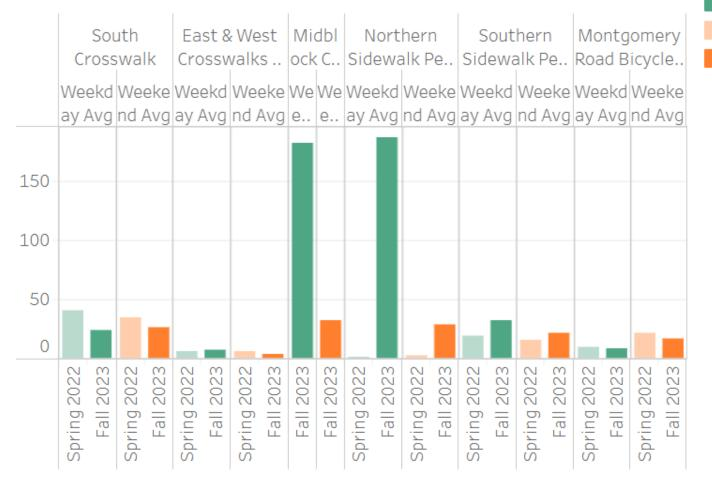








Weekday and Weekend Averages



Weekday Avg, Spring 2022
Weekday Avg, Fall 2023
Weekend Avg, Spring 2022
Weekend Avg, Fall 2023

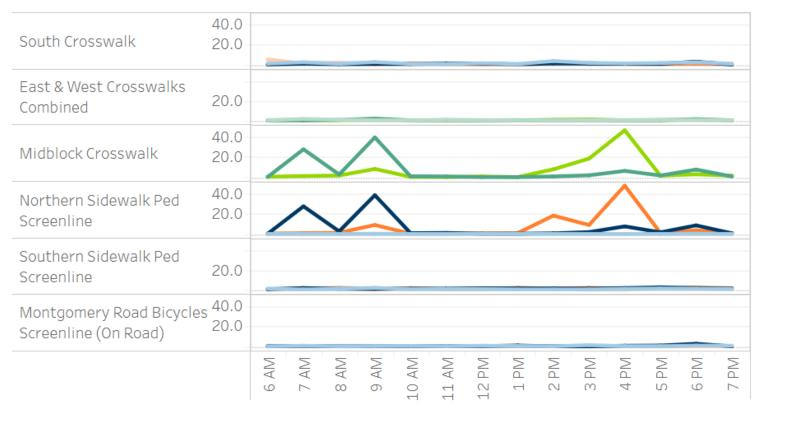
More project data on tableau here:


https://public.tableau.com/app/profile/zach.kaufman/viz/MontgomeryRdatSteepridge DrCounts/MontgomeryRoadatSteepridgeDriveBikePedCounts





Time of Day Average: Weekdays





More project data on tableau here:

https://public.tableau.com/app/profile/zach.kaufman/viz/MontgomeryRdatSteepridge DrCounts/MontgomeryRoadatSteepridgeDriveBikePedCounts





Conclusions

- Project was successful in improving walk to school safety and participation
- Biggest increase was in weekday pedestrian activity, but weekend pedestrian activity also increased
- Count data helps justify the cost of this project and similar future projects



